UK99: PCLFS

Universe age>=16
Reference period last week

-1 Not in Universe 111 Emp: paid or self-employment last week 112 Emp; in paid employment today, absent last week 113 Emp; paid emp, absent <=3 days last week, not at work today 114 Emp; irregular work shifts 115 Emp; at work, unpaid worker in own business 116 Emp; at work, unpaid worker in relative's business 117 Emp; at work, odd jobs for pay 121 Emp; away from work last week, self-employed 122 Emp; away from paid employment last week, illness/accident 123 Emp; away from paid employment last week, holiday 125 Emp; away from paid employment last week, laid off 126 Emp; away from paid emp last week, maternity/paternity leave 127 Emp; away from paid emp last week, compassionate & oth leave 181 Emp; armed forces 184 Emp; armed forces, away from work last week, ill/accident 185 Emp; armed forces, away from work last week, holiday 211 Unemp; ILO, reg at emp svc (job seeker's allowance)

214 Unemp; ILO, already found job 221 Unemp; not ILO, reg at emp svc (job seeker), look last 4 wks 241 Unemp; not ILO, look last 4 wks, reg at emp svc (Nat'l Ins)

212 Unemp; ILO, reg at emp svc (credits for Nat'l Insurance)

242 Unemp; not ILO, looked last 4 weeks, n.e.c. 291 Unemp; unknown ILO, look last 4 wks, over State retire age

299 Unemp; unknown ILO, looked last 4 weeks
311 NILF; retired from paid work

213 Unemp; ILO, not registered at emp svc

312 NILF; assumed retired, age 70 or older, formerly paid emp

321 NILF; dependent in FT education

322 NILF; student

331 NILF; looking after family/home

332 NILF; caring for disabled or elderly

341 NILF; long-term sick or disabled

342 NILF; temporarily sick or injured

351 NILF; does not need employment

391 NILF; 70 or older, no previous paid employment

398 NILF; other inactive

411 Not Emp; waiting for the results of a job app or interview

421 Not Emp; believes no jobs available

441 Not Emp; not yet started looking

442 Not Emp; would like paid employment, has not looked

911 Indist; on gvtmnt training; Youth Training (YT)

912 Indist; on gvtmnt training; Training for Work (TfW)

913 Indist; on gvtmnt training; Work Trial

914 Indist; on gytmnt training; Project Work

915 Indist; on gytmnt training; Career Development Loans/Youth Credits

916 Indist; on gvtmnt training; New Deal for 18-24 year olds

919 Indist; on gvtmnt training; any other

mi In Universe, no information



% employed =

% unemployed =

% ILO unemployed =

55.6%

5 2%

WARNING/COMMENT: Individuals 70 and older who are not working are not asked questions about unemployment or other activities. They are assumed retired from paid employment if they ever worked and are otherwise classified as "70 or older, no previous paid employment".

WARNING/COMMENT: National insurance credits are added to an individual's contribution record in cases of unemployment or incapacity to work, and in some other situations where an individual does not work for particular reasons. Credits can be received if the individual signs on with the jobcentre, or has a medical certificate. Those who 16 receive credits for the first three years of their contribution record if the record would otherwise be insufficient. Those in training or education may also be entitled to credits. Credits are also provided for weeks receiving a carer's allowance, and for weeks receiving Statutory Maternity Pay or Statutory Adontion Pay

NOTE: The distinction between self-employment and paid employee is made here because questions about work absence are only asked of paid employees.

UK99: PCMAS

Universe age>=16 Employment rate
Reference period

| -1 Not in Universe |
|--|
| 111 Emp; paid or self-employment 15+ hours |
| 181 Emp; armed forces |
| 211 Not Emp; retired from paid work |
| 212 Not Emp; assumed retired, age 70 or older, formerly paid emp |
| 221 Not Emp; dependent in FT education |
| 222 Not Emp; student |
| 231 Not Emp; away from pd emp last wk, maternity/paternity leave |
| 232 Not Emp; looking after family/home |
| 233 Not Emp; caring for disabled or elderly |
| 241 Not Emp; long-term sick or disabled |
| 242 Not Emp; temporarily sick or injured |
| 243 Not Emp; away from paid employment last week, ill/accident |
| 251 Not Emp; does not need employment |
| 271 Not Emp; ILO unemployed |
| 272 Not Emp; away from paid employment last week, laid off |
| 278 Not Emp; other non-ILO unemployed |
| 291 Not Emp; away from work last 7 days, self-employed |
| 292 Not Emp; waiting for the results of a job app or interview |
| 293 Not Emp; away from pd emp last wk, compassionate & oth leave |
| 294 Not Emp; above retirement age, looking for work |
| |

295 Not Emp., away from paid employment last week, strike
298 Not Emp. ober inactive, n. e.c.
299 Not Emp: above retirement age, no previous paid employment
931 Indist; at work <15 hours, care for disabled or elderly
941 Indist; at work <15 hours, care for disabled or elderly
941 Indist; at work <15 hours, disability
991 Indist; working as unpaid family member, unknown hours
992 Indist; working as unpaid family member, unknown hours
in Unwesse, no information

51.88%

| 13,464 | 13,464 | 13,464 | 13,464 |
|--------|--------|--------|--------|
| 22,730 | 22,730 | 22,798 | |
| 68 | 68 | 22,730 | |
| 3,544 | 9,488 | | |
| 5,944 | 3,400 | | |
| 1,453 | 2,015 | | |
| 562 | 2,013 | | |
| 109 | | | |
| 2,572 | 3,194 | | |
| 513 | | | |
| 2,727 | | | |
| 183 | 3,232 | | |
| 322 | | | 43,945 |
| 212 | 212 | 21,147 | |
| 1,445 | | | |
| 6 | 1,609 | | |
| 158 | | | |
| 157 | | | |
| 42 | | | |
| 51 | | | |
| 12 | 1,397 | | |
| 0 | | | |
| 716 | | | |
| 419 | | | |
| 104 | 447 | | |
| 13 | 117 | | |
| 18 | 18 | | |
| 1,263 | | 1,601 | 1,601 |
| 89 | 1,466 | | |
| 114 | | | |
| 0 | 0 | 0 | 0 |
| | • | | 59,010 |

WARNING/COMMENT: Individuals 70 and older who are not working are not asked questions about unemployment or other activities. They are assumed retired from paid employment if they ever worked and are otherwise classified as "70 or older, no previous paid employment".

WARNING/COMMENT: National insurance credits are added to an individual's contribution record in cases of unemployment or incapacity to work, and in some other situations where an individual does not work for particular reasons. Credits can be received if the individual signs on with the jobcentre, or has a medical certificate. Those who fo receive reddits for the first three years of their contribution record if the record would otherwise be insufficient. Those in training or education may also be entitled to credits. Credits are also provided for weeks drong uny service, weeks receiving a carer's allowance, and for weeks receiving statutory Maternity Pay or Statutory Adoption Pay.

NOTE: The distinction between self-employment and paid employee is made here because questions about work absence are only asked of paid employees.

UK99: PCMAS age age at last birthday 16+ <16 adult depend status indicator for adult child soccis dependent in FT education ⇔6 not armed forces 1 yes 1 yes 2 no 111 last 3 days -1 NA any paid work last 7 days (employed or away from work last 7 days 3 holiday ibsent from work more than 15 or more hours 2 illness / accident 243 employee away from work 181 4 strike 295 272 yes abs1no abswhy 2 2 1 yes 0-97 5 laid off 6 maternity leave 231 7 paternity leave 8 compassionate le 293 9 other 291 2 self-employed <>1 all else 931 yes
nomor3
cannot work more
hours due to children 1 yes 932 nomor1 cannot work more due to disability 941 any paid work last 7 days (employed or self-employed) !1 2 991 291 2 self-employed 6.71 - 0 6.81 - 0 6.80 - 0 working sent from work more than last 3 days 181 991 away from work last 7 days 3 holiday weeks away this absence 2 illness / accident 243 employee jobaway yes away from work 2 2 on abswk abs1no 4 strike 295 abswhy 1 § 0-97 272 5 laid off 6 maternity leave 231 7 paternity leave total hours usually worked in all jobs 8 compassionate l 293 9 other <>1 all else tothours yes, job seeker's allowance 221 yes 271 3 yes, get credits for National Insurance contribution available next 2 weeks? yes, job seeker's allowance 278 yes, get credits for National Insurance contribution start yes <60 younger than 60 sex sex gender 1 male age age 2 female 294 >64 65+ waiting for the results of a job application
 student
 looking after family/home 292 222 232 233 242 241 caring for a disabled or elderly person temporarily sick or injured looked for work last 4 weeks nolook yes would like paid employment away from work last 7 days long-term sick or disabled believes no jobs available not yet started looking 2 2 yo 298 likewk -1 § 2 2 292 222 looking after family/home caring for a disabled or elde temporarily sick or injured 232 nowant 2 2 long-term sick or disabled doesn't need employment 241 251 211 retired from paid work 298 1 yes unapid1 unpaid work for own business 992 unpaid worker in relative's business retired in last 12 months on 2 see 12 months on 1 months 12 months 211 -1 g 2 2 212 1 yes everwrk 299 3 found job, haven't started 271

993

-1 NA (in training)

mi NR / NA (children and dependent adults)

| The control of the | UK99: | PCMA | s | | | | | | | | | | | | | | | | | | | a | ge | 1 |
|--|-------|---------|----------|-------|------|--------------|-------|-----|-------|-------------|----------|---------|----------|----------------|------|--------|----------------------|---------------|------|--|--------------|-----------|------------------------------|--------|
| ## 1 1 1 1 1 1 1 1 1 1 1 1 1 1 1 1 1 1 | | | - | | | | | | | | | | | | | | | | | | | | | |
| The control of the | | | | | | | | | | | | | | | | | | | | | | | | <16 |
| The control of the | | | | | | | | | | | | | | | | | | | | | | | | |
| Part 1 1 1 1 1 1 1 1 1 | | | | | | | | | | | | | | | | | | | | | eta | | adult | |
| 1 1 1 1 1 1 1 1 1 1 | | | | | | | | | | | | | | | | | | | | | | | 1 | |
| 1 1 1 1 1 1 1 1 1 1 | | | | | | | | | | | | | | | | | | | | | | | | child |
| Face Part | | | | | | | | | | | | | | | | | | | | | | | | |
| 1 10 10 10 10 10 10 10 | | | | | | | | | | | | | | | | | | | | | | 1 | dependent in FT education | |
| 1 100 | | | | | | | | | | | | | | | | | | | | | - | not ormed | | |
| 1 yes and yes a second of the control of the contro | | | | | | | | | | | | | | | | | | | | | armed forces | forces | | |
| 1 100 | | | | | | ÷ | 1) | yes | | | | | | | | | | | | | | | | |
| 1 100 | | | | | | 8 | | | | | | | | | | | | _ | 1 | | | | | |
| 1 100 | | | | | | yed | | | | s. | | | | | | | | | | <u>u</u> | | | | |
| 1 100 | | | | nrs | | ğ | | | | 7 day | | | | tus | | | ~ | | | # 8 3 holiday | | | | |
| 1 100 | | | | 9 | gu, | ys (e | | | _ | ast | | | tat | t sta | | эже | wrk oday | ' | | g z illness/accident | 1 | 307 | 0 | |
| 1 100 | | | 15+ | ě | vork | 7 da nplo | 2 | 2 | awa | /ork | 1 | yes | sdw | JE GE | 1 | due | tday | | 2-3 | no 8 3 yeb 1 ves 11 1 ves 1 1 1 1 1 1 1 1 1 1 1 1 1 1 1 1 1 1 1 | | | | |
| 1 100 | | | | 5 or | _ | last er | | | jot | Ē | | | | old | | • | \$ | | | ge x 6 6 5 1 1 1 1 1 1 1 1 1 1 1 1 1 1 1 1 1 | | 107 | 0 | |
| 1 100 | | | | - | | vork | | | | ay fro | | | | e | | | | | | T paternity leave | | 1 | 1 | |
| 1 100 | | | | | | aid | | | | aw | | | | | | | | | | sq 8 somposionate | 0 | | | |
| 1 100 | | | | | | my p | | | | | | | | | 2 : | self-e | mployed | | | 9 other | 0 | 37 129 | | |
| 2 14 14 15 15 15 15 15 15 | | - | | | | 10 | | | L. | | o1 : | all els | se | | | | | | | | | | | |
| 2 14 14 15 15 15 15 15 15 | | | | | | | | | 9704 | و 1 | | yes | | , e . | _1_ | | у | /es | | | 0 | | | |
| 2 14 14 15 15 15 15 15 15 | | | | | | ed) | | s | or3 | due | | | Ž . | work rsdi | | | ~ 유 호 | ≥ | 1 | ves | 0 | 18 | 0 | |
| 2 14 14 15 15 15 15 15 15 | 1 | | | | | yoldı | 1 | ye | non. | or w | !1 | 2 | omo | hou | !1 | no | ot w | apilli | | • | | | | |
| 2 14 14 15 15 15 15 15 15 | | | | | | if-er | | | 1 2 | E 2 | | | - | o de ca | | | cann mor | dis | !1 | no | 1 | 1,193 | 2 | |
| ## 1 1 1 1 1 1 1 1 1 1 | | | | | | | | | 1 | | | | | - | | self-e | | | | | 0 | 28 | 0 | |
| The state of the s | | | | ours | | pg/ | | | | | | | | | | | | | 1 | yes | 0 | | | |
| The state of the s | | | | 15 h | ng | od | | | | s/ | | | | | | | | | | n 2 no | 0 | 28 | 0 | |
| The state of the s | | | 0 - 14.9 | g e | orki | s (en | | | | 7 day | | | | atus | | | | | | E -1 NA 1 pattern of shifts | | | | |
| The state of the s | | | | /er t | 5 | day | | | ^ | ast | | " | xtat | 벎 | | 96 | ay k | | | # S S S S S S S S S S S S S S S S S S S | | | T I | |
| The state of the s | | | | ē | | ast 7 | 2 | no | awa | /ork | 1 | ye | sdue | yme | 1 | ploy | ywr. | | | The second secon | | | | |
| The state of the s | | | | | | ¥. | | | jot | Ē | | | | oldu | | em | work de | | 2-3 | 1 Se fi | | 1 | | |
| The state of the s | | | | | | ğ | | | | ay fr | | | | 9 | | | - | | | g a o b s o o o o o o o o o o o o o o o o o | | | | |
| 1 1 1 1 1 1 1 1 1 1 | | | | | | y pa | | | | aw | | | | | | | | | | te sy a sy a compassionate | | | | |
| The state of the s | | go | | | | ä | | | | | | | | | | | | | | 8 8 1 1 1 1 1 1 1 1 | 0 | | | |
| The state of the s | | ii. | | | | | | | | < | o1 : | all els | se | | | | | | | | | | 0 | |
| The state of the s | | ķe | | | | | | | | | | | | | | | ant red | e e_ | | | | | | |
| The state of the s | ours | ٧o | | | | | | | | | | | | | 1 | yes | laime giste at | ger Ser | | | | | | |
| The state of the s | toth | al S | | | | | | | | | | | | eks? | | | υ <u>υ</u> 5 | 5 E | | | | | | |
| The state of the s | | s us | | | | | | | | | | | | 2 we | • | ۰ | nant tered | - <u>v</u> ie | | | | | | |
| The state of the s | | hour | | | | | | | | | 1 | yes | tart | ext | 2 | č | clain egist a | m tse | | | | | | |
| The state of the s | | otal | | | | | | | | | | | ٠, | bler | | | | | | | 0 | 131 | | |
| Annual of the second of the se | | - | | | | | | | | | | | | vaila | | | | _ | | | | | | |
| 1 V V | | | | | | | | | | | | | | ä | -1 | R R | age | 6 | 0-64 | 9-09 X 30 E 3 famels | _ | | | |
| 1 VN | 1 | | | | | | | | | | | | | | | | | _ | - 64 | | | | | |
| 1 VV | | | | | | | | | | - | | | | | | | | | | | | | | |
| Part | | | | | | | | | | ks | | | | | | | in | _ | 2 | student | 0 | 73 | 3 | |
| Part | 1 | | | | | s. | | | | wee | | | | | | | , 80 80 | _ | | | | | | |
| Part | | | | | | 7 da | | | | ast 4 | | | | | 1 | sex | look | _ | | | | | | |
| Part | 1 | | | | > | last | 2 | 9 | you | ž. | | | | men | | - | n for | Ξ | 6 | long-term sick or disabled | 1 | 718 | 0 | |
| Part | | | -1 | Ϋ́ | зама | vork | | | ~ | ٥ × | | | | ploy | | | saso | _ | | | | | | |
| 1 Yes 1 | | | | | jo | E o | | | | ed f | • | ۰ | * | dem | | | 2 | - | | | | | | |
| 1 Yes 1 | | | | | | ay fr | | | | <u> 00</u> | 2 | Ē | like | | | | ž | _ | 1 | waiting for the results of a job application | 0 | 17 | 0 | |
| 2 8 No page 1 1 yes | | | | | | awi | | | | | | | | E E | | | 3 | | | | | | | |
| 2 8 No page 1 1 yes | 1 | | | | | | | | | | | | | /ouk | | | nt antin | _ | | | | | | |
| 1 yes | | | | | | | | | | | | | | 3 | 2 | 9 | owar ot w | _ | 5 | temporarily sick or injured | 0 | 89 | | |
| 1 yes | 1 | | | | | | | | | | | | | | | | for n | _ | | | | | | |
| 1 yes | 1 | | | | | | | | | | | | | | | | ison | - | | | | | | |
| 1 Yes 0 28 0 0 28 0 0 0 28 0 0 0 0 0 0 0 0 0 | 1 | | | | | | | | | _ | | | | | | | 9 | _ | | | 0 | 313 | | |
| 3 found job, haven't started 0 62 0 -1 NA (in training) 0 114 0 | 1 | | | | | | | | | | | | | je si | _1_1 | yes | .5 | | 1 | yes | | | | |
| 3 found job, haven't started 0 62 0 -1 NA (in training) 0 114 0 | 1 | | | | | | | | | | | ~ | id1 | ork | | | rker s's | SS | | ಕ್ಟ್ರಜ್ಞ <u>1</u> yes | 0 | | | |
| 3 found job, haven't started 0 62 0 -1 NA (in training) 0 114 0 | 1 | | | | | | | | | | -1 | ź | deun | aid w n bus | 2 | 9 | napic 1 wor | sine | 2 | on throo of right and the second throot of the second through the second t | 0 | 5,944 | 0 | |
| 3 found job, haven't started 0 62 0 -1 NA (in training) 0 114 0 | | | | | | | | | | | | |] | own | | | npaic rel | ď | | T 2 N S N S N S N S N S N S N S N S N S N | 0 | 419 | 0 | |
| -1 NA (in training) 0 114 0 | 1 | | | | | | - , , | for | d ict | havert | le pence | had | <u> </u> | | | | 5 | | | c v | | | | |
| | 1 | | | | | | | | | | . otaf l | Ju | | | | | | | | | | | | |
| | L | _ | mi | NR/ | NA (| childre | | | | | 5) | | | | | | | | | | 0 | 0 | | 13,464 |

1,439

13,464

. NA (child or dependent adult)

Universe age>=16, job attachment (paid, unpaid or self-employment)
Reference period last week / last 12 months

| UK99: PACTIV | a | ae | | |
|--|--------|--------|--------|--------|
| | _ | | _ | 59,010 |
| mi In Universe, no information | 1 | 1 | 1 | 1 |
| 411 Oth Emp; unpaid worker in relative's business | 56 | 56 | 56 | |
| 391 Oth Paid Emp; odd jobs for pay | 244 | 244 | | |
| 318 Oth Paid Emp; director of limited company, other self-emp n.e.c. | 3 | | | |
| 314 Oth Paid Emp; director of limited company, doing freelance work | 4 | | 320 | |
| 313 Oth Paid Emp; director of limited company, sub-contractor | 10 | 76 | 320 | |
| 312 Oth Paid Emp; director of limited company, working for self | 11 | | | |
| 311 Oth Paid Emp; director of limited company, business or professional practice | 48 | | | |
| 299 Self-emp; indist employer status, unpaid in own business | 59 | 59 | | |
| 228 Self-emp; on own/with partner, other self-emp n.e.c. | 229 | | | |
| 224 Self-emp; on own/with partner, doing freelance work | 202 | | | 27,070 |
| 223 Self-emp; on own/with partner, sub-contractor | 217 | 2,247 | | |
| 222 Self-emp; on own/with partner, working for self | 1,022 | | | |
| 221 Self-emp; on own/with partner, business or prof practice | 577 | | 3,040 | |
| 218 Self-emp; employer, other self-emp n.e.c. | 26 | | | |
| 214 Self-emp; employer, doing freelance work | 10 | | | |
| 213 Self-emp; employer, sub-contractor | 14 | 734 | | |
| 212 Self-emp; employer, working for self | 135 | | | |
| 211 Self-emp; employer, business or professional practice | 549 | | | |
| 111 Emp; employee | 23,654 | 23,654 | 23,654 | |
| -1 Not in Universe | 31,939 | 31,939 | 31,939 | 31,939 |

| UK99 | : PA | CTI | , | | | | | | | | | | age | | |
|---------|--------------|-----|-----|---------|------------------------------|----------|--------|---|-------------------|------|-----|-----------------|--------------------|---------------|-------|
| | | | | | | | | | | | | | at last birthday | | |
| | | | | | | | | | | | | | ô+ | | <16 |
| | | | | | | | | | | | | | ult | | |
| | | | | | | | | | | | | dir | | | |
| | | | | | | | | | | | 4 | director of lim | iited company 2 | -1 or . | |
| | | | | | | | | | | | 1 | 1 | 2 10 | -1 or . | |
| | | | | | | | | | | | | emp | own | | child |
| | | | | | | | | | | | | work on own/v | with employees | NR or NA | 0 |
| | | | | | | | | | | | yes | 1 | 2 | (employee, or | |
| | | | | | | | | | | | , | on own/with | | not employed) | |
| | | | | | | | | | | | | partner, but no | with employees | | |
| | | | | | | | | | | | | employees | | | |
| | | | | | Ē | 1 | empl | loyee | | | | | | 111 | |
| | | | | | ţi | 2 | runni | ning a business or pro | essional praction | ce | 311 | 221 | 211 | | |
| | | | | | employment situation | 3 | partn | ner in a business or p | ofessional prac | tice | 311 | 221 | 211 | | |
| | | 1 | yes | etype | ıt s | 4 | work | king for myself | | | 312 | 222 | 212 | | |
| | | ٠ | Š | ety | шe | 5 | sub- | -contractor (includes S | C60) | | 313 | 223 | 213 | | |
| | Φ | | | | <u> </u> | 6 | doing | g freelance work | | | 314 | 224 | 214 | | |
| Sic | ers | | | | ď | 7 | self-e | employed in some oth | er way | | 318 | 228 | 218 | | |
| GENERIC | Ę | | | | ŭ | mi | NR | | | | | | | mi | |
| GE | job universe | | | | own | 1 | yes | | | | | | | 299 | |
| | | 0 | 2 | unpaid1 | d work for business | | | 1 yes | | | | | | 411 | |
| | | J | _ | dun | unpaid work for own business | -1, 2 | 2 | unpaidz unpaid worker in relative's business -1', 5 | 1 S S S | yes | | | | 391 | |
| | | | | | ă un | | | s dun | 990 pp !1 | no | | | | -1 | |

| UK99 | : PA | CTI | ′ | | | | | | age | age at last birthday | | |
|---------|--------------|-----|-----|---------|-----------------------------|---------|--|------|---------------------------------------|-------------------------|---------------|--------|
| | | | | | | | | | - | 6+ ult | | <16 |
| | | | | | | | | | | ctr | | |
| | | | | | | | | | | ited company | | |
| | | | | | | | | 1 | | 2 | -1 or . | |
| | | | | | | | | | | oown | | |
| | | | | | | | | | | with employees | NR or NA | child |
| | | | | | | | | yes | 1 | 2 | (employee, or | |
| | | | | | | | | ,,,, | on own/with partner, but no employees | with employees | not employed) | |
| | | | | | | 1 | employee | | | | 23,654 | |
| | | | | | ë | 2 | running a business or professional practice | 32 | 364 | 279 | | |
| | | | | etype | employment situation | 3 | partner in a business or professional practice | 16 | 213 | 270 | | |
| | | 1 | yes | | nt si | 4 | working for myself | 11 | 1,022 | 135 | | |
| | | • | × | et) | yme | 5 | sub-contractor (includes SC60) | 10 | 217 | 14 | | |
| ပ | rse | | | | old | 6 | doing freelance work | 4 | 202 | 10 | | |
| GENERIC | nive | | | | e | 7 | self-employed in some other way | 3 | 229 | 26 | | |
| GEA | job universe | | | | | m | i NR | | | | 1 | |
| | , | | | | own | 1 | yes | | | | 59 | |
| | | 0 | no | unpaid1 | d work for business | | s 1 yes | | | | 56 | |
| | | U | u | dun | unpaid work for business | -1 2 | aid nasir -1, o lob do lob 1 yes | | | | 244 | |
| | | | | | dun | | 3 gr 2 c bb 2 11 no | | | | 18,475 | 13,464 |

UK99: POCC

Universe age>=16 & attached in paid or self-employment

Reference period last week / last 12 months

| -1 | Not in Universe | 32,298 | 32,298 |
|------|-------------------------------|--------|--------|
| 1000 | managers & administrators | 4,291 | |
| 2000 | professionals | 2,694 | |
| 3000 | assoc. prof. & technical | 2,831 | |
| 4000 | clerical & secretarial | 4,241 | |
| 5100 | personal & protective service | 2,971 | 26,712 |
| 5200 | sales | 1,980 | |
| 7000 | craft & related | 3,097 | |
| 8000 | plant & machine operatives | 2,523 | |
| 9999 | other occupations | 2,084 | |
| mi | In Universe, no information | 0 | 0 |
| | | | 59,010 |

COMMENT: POCC is a remapping of the country-specific occupation codes into the 4-digit ISCO-88 codes.

| UK9 | 9: POC | С | | | age | |
|------|---|--------|-------------------------------|--------|---------------------|-------|
| 0.10 | | • | | a | ge at last birthday | / |
| | | | | 1 | 6+ | <16 |
| | | | | | lult | |
| | | | | | ERIC | |
| | | | | job ur | niverse | child |
| | | | | 1 | 0 | |
| | | | | yes | no | |
| | | 100 | managers & administrators | 1000 | | |
| | <u></u> | 200 | professionals | 2000 | | |
| | io | 300 | assoc. prof. & technical | 3000 | | |
| | pat tion | 400 | clerical & secretarial | 4000 | | |
| soc | ccu | 500 | craft & related | 7000 | | |
| Š | dard occupati classification | 600 | personal & protective service | 5100 | | |
| | dar cla | 700 | sales | 5200 | | |
| | standard occupational classification | 800 | plant & machine operatives | 8000 | | |
| | •, | 900 | other occupations | 9999 | | |
| | | 0 or . | NR or NA | mi | -1 | |

| UK9 | 9: POC | С | | 30 | age ge at last birthda | v |
|-----|---------------------------|--------|-------------------------------|--------|---------------------------|----------|
| | | | | | 6+ | y <16 |
| | | | | | lult | |
| | | | | _ | IERIC | اماناها |
| | | | | Job ur | niverse I 0 | child |
| | | | | yes | no | |
| | | 100 | managers & administrators | 4,291 | | |
| | <u> </u> | 200 | professionals | 2,694 | | |
| | jou | 300 | assoc. prof. & technical | 2,831 | | |
| | occupational ification | 400 | clerical & secretarial | 4,241 | | |
| soc | d occupat ssification | 500 | craft & related | 3,097 | | |
| Š | | 600 | personal & protective service | 2,971 | | |
| | dar | 700 | sales | 1,980 | | |
| | standard | 800 | plant & machine operatives | 2,523 | | |
| | ٠, | 900 | other occupations | 2,084 | | |
| | | 0 or . | NR or NA | 0 | 18,834 | 13,464 |

UK99: PIND

Universe

age>=16 & attached in paid or self-employment last week / last 12 months

Reference period

| -1 No | t in Universe | 32,298 | 32,298 |
|--------|---|--------|--------|
| 1000s | A - agriculture, hunting and forestry | 363 | |
| 2000s | B - fishing | 12 | |
| 3000s | C - mining and quarrying | 130 | |
| 4000s | D - manufacturing | 5,140 | |
| 5000s | E - electricity, gas and water supply | 218 | |
| 6000s | F - construction | 1,789 | |
| 7000s | G - wholesale and retail trade | 3,718 | |
| 8000s | H - hotels and restaurants | 1,146 | |
| 9000s | I - transport, storage and communications | 1,719 | 26,629 |
| 10000s | J - financial intermediation | 1,149 | |
| 11000s | K - real estate, renting and business activities | 2,964 | |
| 12000s | L - public administration and defence; compuls. social security | 1,572 | |
| 13000s | M - education | 2,175 | |
| 14000s | N - health and social work | 3,083 | |
| 15000s | O - other community, social and personal service activities | 1,315 | |
| 16000s | P - private households with employed person | 136 | |
| 17000s | Q - extra-territorial organizations and bodies | 0 | |
| mi In | Universe, no information | 83 | 83 |
| | | | 59,010 |

| UK99: | PIND | | | | age | |
|-------|------------------------------------|---------|---|-------------------|--------------|-------------|
| | | | | | ast birthday | |
| | | | | 16+ | | <16 |
| | | | | adult | • | |
| | | | | GENERI | | - I- ! I -I |
| | | | | job unive | | child |
| | | | | 1 yes | 0 no | |
| | | 1-2 | A - agriculture, hunting and forestry | | | |
| | _ | 5 | B - fishing | (sic ×10) + 2000 | | |
| | _ | 10-14 | C - mining and quarrying | (sic ×10) + 3000 | | |
| | | 15-37 | D - manufacturing | (sic ×10) + 4000 | | |
| | | 40-41 | E - electricity, gas and water supply | (sic ×10) + 5000 | | |
| | | 45 | F - construction | (sic ×10) + 6000 | | |
| | ion | 50-52 | G - wholesale and retail trade | (sic ×10) + 7000 | | |
| | cat | 55 | H - hotels and restaurants | (sic×10) + 8000 | | |
| | assifi | 60-64 | I - transport, storage and communications | (sic ×10) + 9000 | | |
| | ᇹ | 65-67 | J - financial intermediation | (sic×10) + 10000 | | |
| sic | ustria | 70-74 | K - real estate, renting and business activities | (sic×10) + 11000 | | |
| | standard industrial classification | 75 | L - public administration and defence; compuls. social security | (sic×10) + 12000 | | |
| | anc | 80 | M - education | (sic×10) + 13000 | | |
| | ts _ | 85 | N - health and social work | (sic ×10) + 14000 | | |
| | _ | 90-93 | O - other community, social and personal service activities | (sic ×10) + 15000 | | |
| | | 95 | P - private households with employed person | (sic×10) + 16000 | | |
| | _ | 99 | Q - extra-territorial organizations and bodies | (sic×10) + 17000 | | |
| | | 0 | unclassified | mi | | |
| | _ | <0 or . | NR/NA | 1111 | -1 | |

| UK99: PINE |) | | | age | |
|--|---------|---|-----------|--------------|--------|
| | | | age at I | ast birthday | |
| | | | 16+ | | <16 |
| | | | adult | | |
| | | | GENERI | С | |
| | | | job unive | | child |
| | | | 1 | 0 | |
| | | | yes | no | |
| | 1-2 | A - agriculture, hunting and forestry | 363 | | |
| | 5 | B - fishing | 12 | | |
| | 10-14 | C - mining and quarrying | 130 | | |
| | 15-37 | D - manufacturing | 5140 | | |
| | 40-41 | E - electricity, gas and water supply | 218 | | |
| | 45 | F - construction | 1789 | | |
| l e | 50-52 | G - wholesale and retail trade | 3718 | | |
| ati | 55 | H - hotels and restaurants | 1146 | | |
| ssific | 60-64 | I - transport, storage and communications | 1719 | | |
| l ä | 65-67 | J - financial intermediation | 1149 | | |
| s <i>ic</i> | 70-74 | K - real estate, renting and business activities | 2964 | | |
| <i>sic</i> standard industrial classification | 75 | L - public administration and defence; compuls. social security | 1572 | | |
| l g | 80 | M - education | 2175 | | |
| tar | 85 | N - health and social work | 3083 | | |
| w | 90-93 | O - other community, social and | 1315 | | |
| | | personal service activities | | | |
| | 95 | P - private households with | 136 | | |
| | | employed person | | | |
| | 99 | Q - extra-territorial organizations and bodies | 0 | | |
| | 0 | unclassified | 74 | | |
| | <0 or . | NR/NA | 9 | 18,834 | 13,464 |

UK99: PNEMP

Universe age>=16 & attached in paid or self-employment Reference period last week / last 12 months

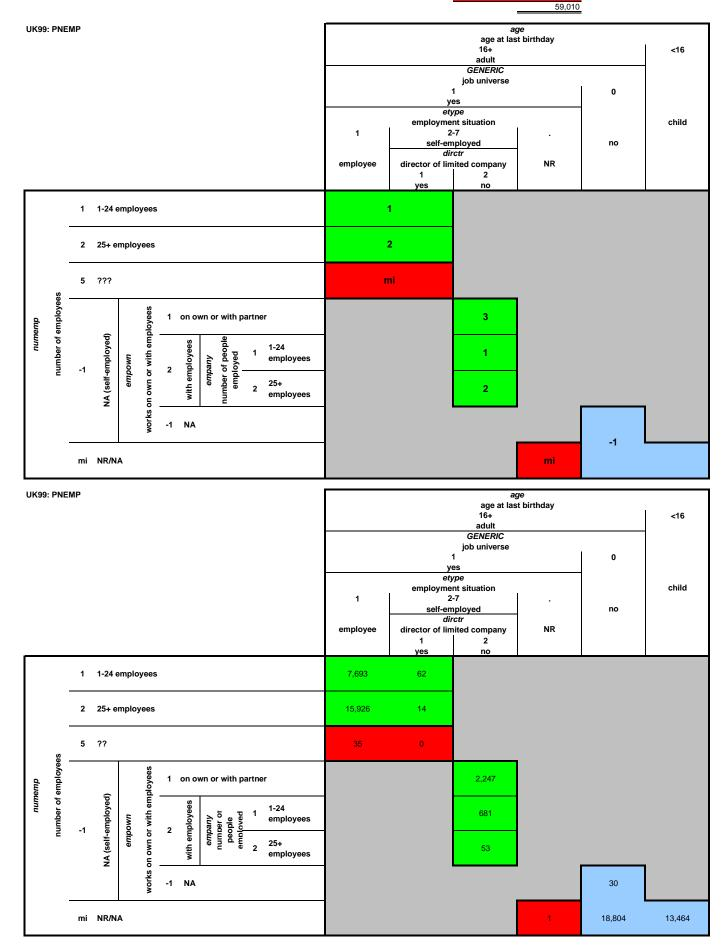
Not in Universe

- 1-24 employees at work place 1
- 25-or more employees 2
- 3
- 15,993 26,676 self-employed, no employees

32,298

32,298

8.436




UK99: PFULPAR

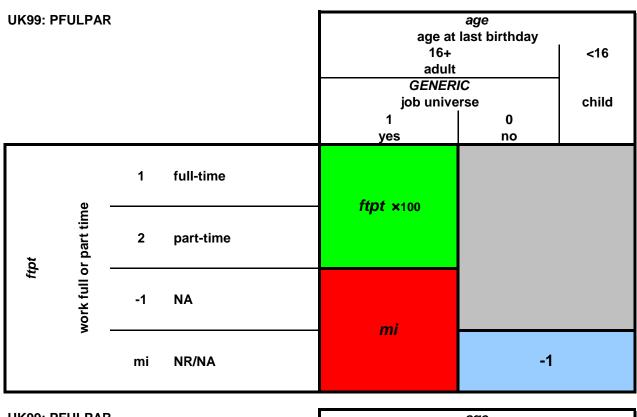
Universe Reference period age>=16 & attached in paid or self-employment

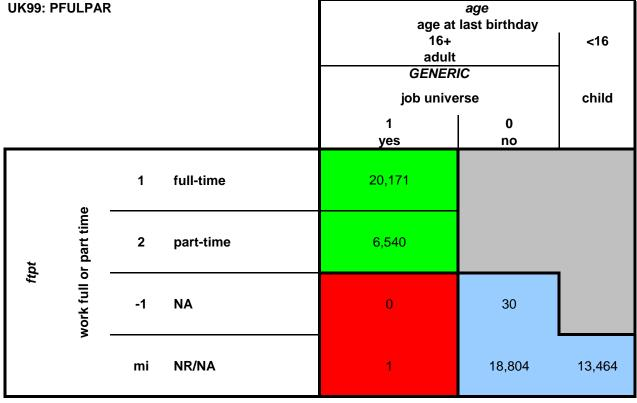
last week / last 12 months

| -1 | Not in Universe |
|-----|-------------------------------------|
| 100 | FULL-TIME |
| 200 | PART-TIME |
| | and the second second second second |

mi In Universe, no information







UK99: PSUPERV

Universe age>=16 & attached in paid or self-employment

Reference period last week / last 12 months

-1 Not in Universe

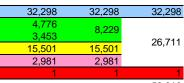
101 manager

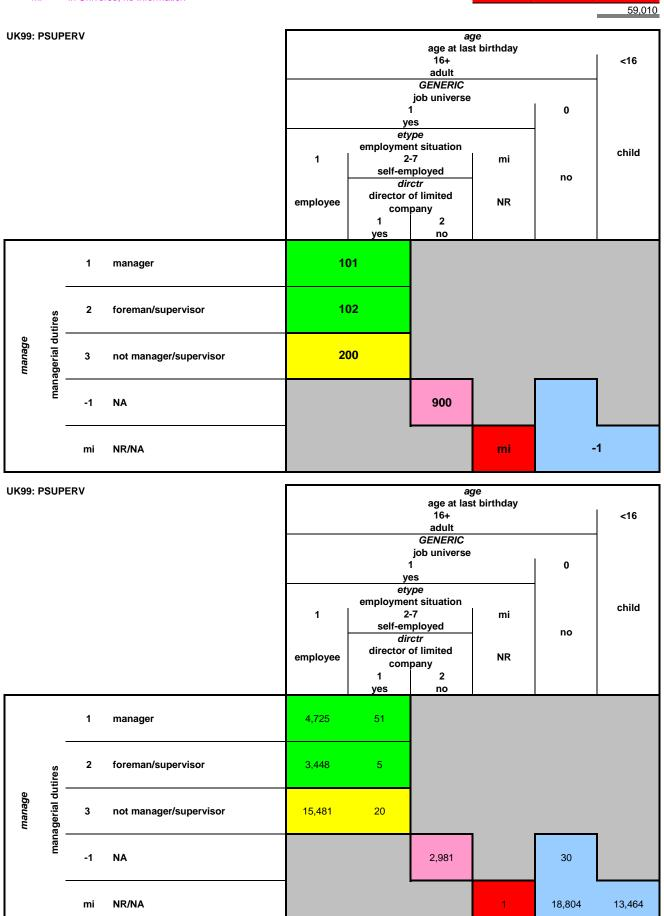
102 foreman/supervisor

200 not manager/supervisor

900 self-employed (not director of a limited company)

mi In Universe, no information





UK99: PTENURE


Universe age>=16 & currently working or away from paid employment
Reference period last week

-1 Not in Universe

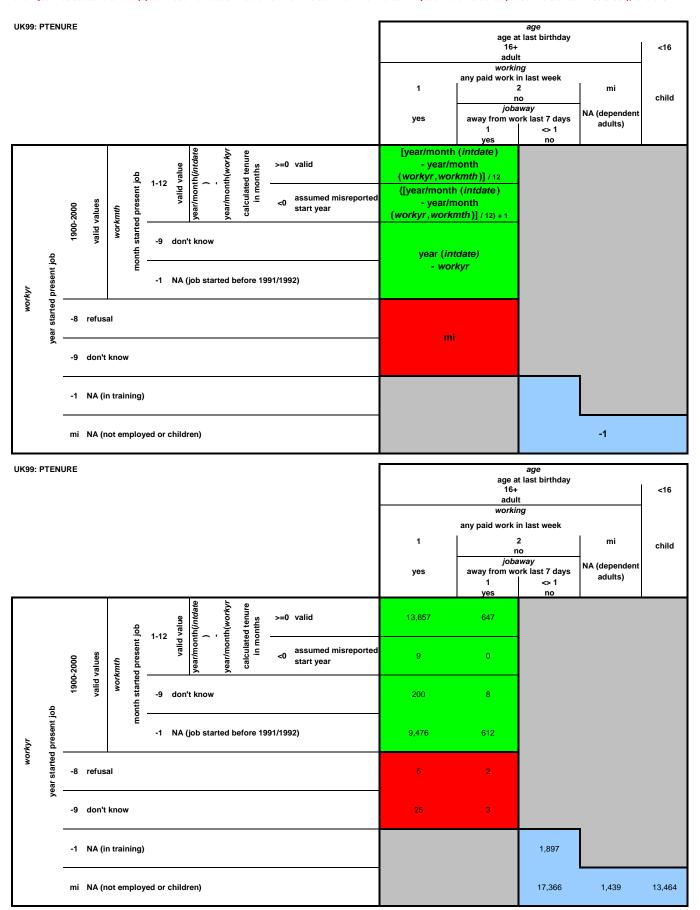
0-7.92 <valid tenure calculated from start year & month>

.25-.92 <tenure calculated from start month, assuming previous year is start year>
2-80.67
 <pre

mi In Universe, no information



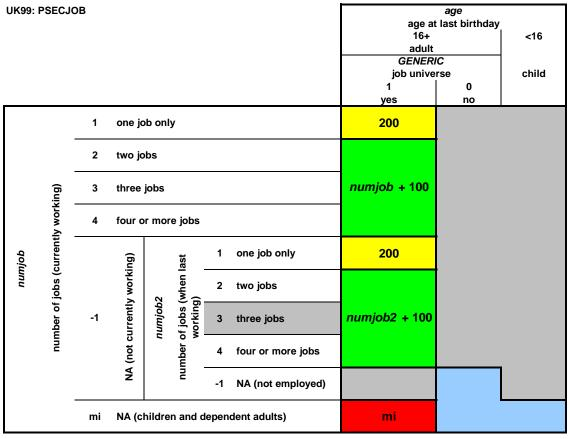
WARNING/COMMENT: (1) PTENURE was calculated in months and converted to fractions of years. For those wishing to use monthly tenure, multiply PTENURE by 12. (2) Tenure for 9 individuals was calculated as a small negative number (>-.5). For these individuals, it was assumed that the current year was incorrectly reported as the start year and 1 year was added to tenure. (3) For those individuals who did not know the start month for the current job or were not asked (those who started in 1991/1992), tenure is



UK99: PSECJOB Universe Reference period

age>=16 & attached to paid or self-employment last week / last 12 months

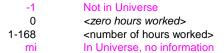
| -1 Not in Universe | 32,298 | 32,298 | 32,298 |
|--------------------------------|--------|--------|--------|
| 102 two jobs | 1,087 | | |
| 103 three jobs | 89 | 1,193 | 26,712 |
| 104 four or more jobs | 17 | | 20,712 |
| 200 one job only | 25,519 | 25,519 | |
| mi In Universe, no information | 0 | 0 | 0 |
| | | _ | 59,010 |
| | | _ | |




| UK99: PS | ECJO | В | | | | | | age at 16+ adult <i>GENER</i> job unive | | <16 child |
|----------|------------------------------------|----|----------------------------|---------|------------------------------------|-------|-------------------|---|---------|--------------|
| | | | | | | | | 1 yes | 0 no | o.i.i.d |
| | | 1 | one jo | b only | | | | 23,672 | | |
| | | 2 | two jo | obs | | | | 1,067 | | |
| | ng) | 3 | three | jobs | | | | 89 | | |
| | y worki _ | 4 | four c | or more | jobs | | | 16 | | |
| numjob | urrent | | (Bı | | orking) | 1 | one job only | 1,847 | | |
| unu |) sqof | | / workir | | ı last w | 2 | two jobs | 20 | | |
| | number of jobs (currently working) | -1 | NA (not currently working) | numjob2 | number of jobs (when last working) | 3 | three jobs | 0 | | |
| | 2 | | ۱ (not c | ` | r of job | 4 | four or more jobs | 1 | | |
| | | | ž | | equnu | -1 | NA (not employed) | | 17,395 | |
| | | mi | NA (c | hildren | and c | lepen | dent adults) | 0 | 1,439 | 13,464 |

UK99: PHOURSU

Universe age>=16 Reference period last week





CONTENTS: Total usual hours includes weekly hours worked (including paid and unpaid overtime) in all current jobs. If the work pattern is not based on a week, an average over the last 4 weeks is used. If a person has started a new job in the reference week, the usual hours are taken as what the person expects them to be in the future. For apprentices, trainees and other people in vocational training, work hours exclude any time spent in school or other special training centres outside their workplace. Respondents working on-call and who, therefore, have no set hours at work, are asked the actual hours worked last week.

WARNING: Total usual hours is the sum over all jobs. Where an individual has more than one job, but those jobs are not all performed in any given week, total usual hours can be overstated. (For example, there are two individuals who each report three jobs, each with a "usual" 56 hours per week.)

| | | per week.) | | | | | | |
|----------|--|------------|-------------------------------|----------|--------------|----------------------------|---------------|-------------|
| UK99: F | PHOURSU | | | <u> </u> | | age | | |
| | | | | | | ge at last birthday | / | 40 |
| | | | | | | 6+ Jult | | <16 |
| | | | | | | | | |
| | | | | | | rking rk in last week | | |
| | | | | 1 | | 2 | mi | |
| | | | | • | | 10 | | child |
| | | | | | | away | 1 | · · · · · · |
| | | | | yes | | ork last 7 days | NA (dependent | |
| | | | | | 1 | <> 1 | adult) | |
| | | | | | yes | no | | |
| | uding any ie | 0 | zero hours worked | | 0 | | | |
| tothours | orked, inclu aid overtim | .5-168 | number of hours worked | toth | ours | | | |
| toth | total usual hours worked, including any paid or unpaid overtime | -1 | NA (not currently working) | | | | | |
| | total usu p | mi | NA (child or dependent adult) | | | | 0 | -1 |
| IIKQQ: E | PHOURSU | | | | | age | | |
| UN33. F | HOURSU | | | | a | aye ge at last birthday | , | |
| | | | | | | 6+ | ' | <16 |
| | | | | | | dult | | |
| | | | | | | king | | |
| | | | | | any paid wor | k in last week | | |
| | | | | 1 | | 2 | mi | |
| | | | | | | 10 | | child |
| | | | | | joba | away | NA (dependent | |
| | | | | yes | | ork last 7 days | adult) | |
| | | | | | 1 | <> 1 | ĺ | |
| | | | | | yes | no | | |
| | ncluding time | 0 | zero hours worked | 2 | 2 | | | |
| ours | worked, ii ipaid ovei | .5-168 | number of hours worked | 23,570 | 1,270 | | | |
| tothours | total usual hours worked, includi any paid or unpaid overtime | -1 | NA (not currently working) | | | 19,263 | | |
| | total ust any l | mi | NA (child or dependent adult) | | | | 1,439 | 13,464 |

UK99: PWEXPFT

CONTENTS: Years of FT work experience after completion of ft education

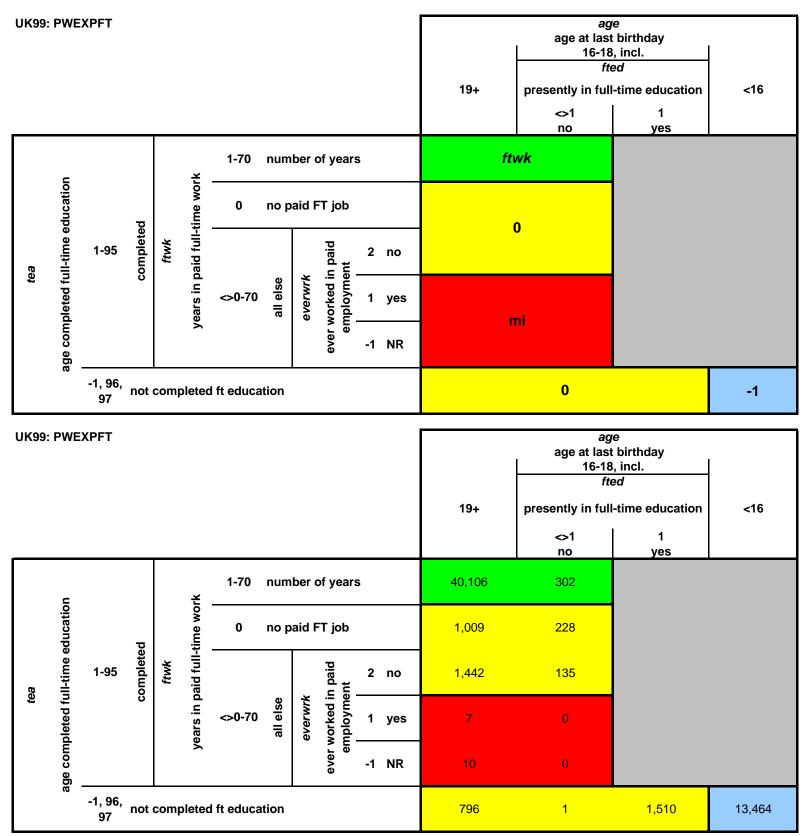
Universe age>=16

Reference period at time of interview

-1 Not in Universe
0 <zero years of ft exp>
1-70 <valid years of ft exp>
mi In Universe, no information

| 13,464 | 13,464 |
|--------|--------|
| 5,121 | 45,529 |
| 40,408 | 45,529 |
| 17 | 17 |
| | 59,010 |

COMMENT/WARNING: Individuals who have not yet completed full-time education are counted as having no experience since only post-education experience is measured.




UK99: PWEXPPT

CONTENTS: Years of PT work experience after completion of ft education

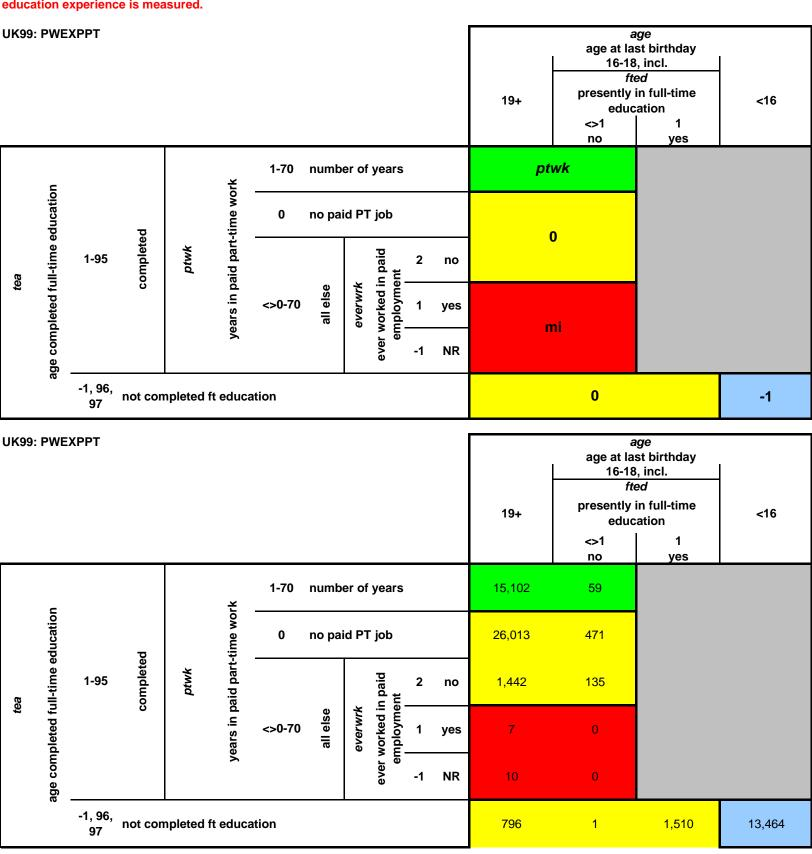
Universe age>=16

Reference period at time of interview

-1 Not in Universe
 0 <zero years of pt exp>
 1-70 <valid years of pt exp>
 mi In Universe, no information



COMMENT/WARNING: Individuals who have not yet completed full-time education are counted as having no experience since only post-education experience is measured.



UK99: PSEARCH

Universe age>=16 & not in paid, self or unpaid work, not in training Reference period last week

| -1 | Not in Universe | 39,995 | 39,995 | 39,995 |
|-----|--|--------|--------|--------|
| 101 | looked for work last 4 weeks, 30+ hours/week | 878 | | |
| 102 | looked for work last 4 weeks, 24-29 hours/week | 61 | | |
| 103 | looked for work last 4 weeks, 16-23 hours/week | 221 | 1,554 | |
| 104 | looked for work last 4 weeks, <16 hours/week | 125 | | 12,607 |
| 109 | looked for work last 4 weeks, no preference re: hours/week | 269 | | |
| 201 | didn't look last 4 weeks; would like paid employment | 2,172 | 11,053 | |
| 202 | didn't look last 4 weeks; do not want paid employment | 8,881 | 11,000 | |
| 901 | found job, haven't yet started, 30+ hours/week | 45 | | |
| 902 | found job, haven't yet started, 24-29 hours/week | 0 | | |
| 903 | found job, haven't yet started, 16-23 hours/week | 4 | | |
| 904 | found job, haven't yet started, <16 hours/week | 9 | 6,408 | 6,408 |
| 909 | found job, haven't yet started, weekly hours unknown | 4 | | |
| 919 | 70+, retired | 5,929 | | |
| 999 | 70+, never had paid employment | 417 | | |
| mi | In Universe, no information | 0 | 0 | 0 |
| | | | · | 59,010 |
| | | | | |

COMMENT: More detailed reasons for not looking can be found by cross-tabulating with main activity status in PCMAS.

| UK99: PSEARCH 1 yes | | 70+ | age age at last birthday 16-18 depend status indicator for adult 1 2 independent dependent in FT adult education | <16 |
|--|--|-----|---|-----|
| 1 yes | | | -1 | |
| | | | 7 | |
| 1 yes | ್ತ್ . 1 < 16 hours/week | | 104 | |
| s se | 2 16 < 24 hours/week | | 103 | |
| ines Sine Si | S S S S S S S S S S | | 102 | |
| " m busin m busin we's busin | | | 101 | |
| s self-employed) 347 own business tive's business 11 4 weeks 11 4 | * -1 no preference | | 109 | |
| loyed or sei no | on defined like loom 1 yes loom 1 yes | | 201 | |
| T days (employed or self-employed) no jobaway from work last 7 days no unpaid 1 unpaid 1 no unpaid 2 unpaid 3 unpaid 3 unpaid 4 | no likewk would like would like paid employme 2 no 2 no | | 202 | |
| working days (emplosedays (emplosedays) on work la unpaid w la unpaid worke | .⊑ <u>⊭</u> 2 no | 999 | | |
| lays we lays un nun ook | (0 x y z 1 yes x x x x x x x x x | | | |
| any paid work last 7 days (employed or s lobaway away from work last 7 days lobaway away from work last 7 days away from work last 8 days away from work last 9 days | NA (>=70) Paid employment paid employment retired in last 12 months for 1 12 12 12 13 14 15 15 15 15 15 15 15 | 919 | | |
| 1 < 16 hours/week | • | | 904 | |
| p 2 16 < 24 hours/week | | | 903 | |
| 3 of parts of published and published are provided by the parts of published and published are published by the parts of published by the parts of published by the parts of published by the published by the parts of published by the parts of published by the pu | | | 902 | |
| P 4 30+ hours/week | | | 901 | |
| 9 -1 NR | | | 909 | |
| -1 NR or NA (in training) | | | -1 | |
| mi NA (dependent adult or child) | | | -1 | |

| UK99: PSEARCH | | | age age at last birthda | ay | |
|--|-------|--------|----------------------------|--|--------|
| | 70+ | 19-69 | 16 dep | o-18 pend ator for adult 2 dependent in FT education | <16 |
| 1 yes | 149 | 22,981 | 439 | 3 | |
| 1 yes | 12 | 1,248 | 12 | 0 | |
| 1 yes | 7 | 66 | 0 | 0 | |
| 1 yes | 15 | 45 | 1 | 0 | |
| ي _ 1 < 16 hours/week | | 120 | 5 | 0 | |
| \(\frac{\tau}{\text{g}} \) \(\frac{\tau}{\text{g}} \) \(\frac{\tau}{\text{k}} \) \(\frac{\tau}{\text{k}} \) \(\frac{\tau}{\text{k}} \) \(\frac{\tau}{2} \) 16 < 24 hours/week | | 214 | 7 | 0 | |
| Solution | | 58 | 3 | 0 | |
| The property of the property | | 787 | 90 | 1 | |
| 9 4 # -1 no preference | | 249 | 20 | 0 | |
| on look would like with like baid would look would like baid would look look look look look look look lo | | 2,128 | 41 | 3 | |
| rom working from work last 7 days and from work last 4 weeks from housiness from housed in the paid full- or partition of the partit | | 8,810 | 64 | 7 | |
| working ays (empting ays (empti | 417 | | | | |
| to be | 5,901 | | | | |
| | 28 | | | | |
| 4 401 | | 8 | 1 | 0 | |
| 1 < 16 hours/week 2 16 < 24 hours/week 2 16 < 24 hours/week 3 24 < 30 hours/week 4 30+ hours/week 4 30+ hours/week 1 NB | | 4 | 0 | 0 | |
| a start do lo star | | 0 | 0 | 0 | |
| 4 30+ hours/week | | 37 | 8 | 0 | |
| -1 NR | | 4 | 0 | 0 | |
| 1 NA | | 82 | 32 | | |
| mi NR/NA | | | | 1,439 | 13,464 |

UK99: PCARE

Universe all individuals Reference period last week

| -1 | Not in Universe | 0 | 0 | 0 | 0 |
|-----|--|--------|--------|--------|--------|
| 111 | M(P)aternity leave; no adult care | 118 | | | |
| 112 | M(P)aternity leave; not working to care for disabled/elderly | 0 | 119 | | |
| 113 | M(P)aternity leave; also hrs spent caring for adult in HH | 1 | | 394 | |
| 114 | Not m(p)aternity lv; care for child(ren), no adult care | 227 | 275 | | 1,739 |
| 115 | Not m(p)aternity lv; care for child(ren), disabled/elderly | 48 | 215 | | |
| 121 | Not m(p)aternity lv; not wrking to care for disabled/elderly | 471 | 1.345 | 1.345 | |
| 122 | Not m(p)aternity leave; hours spent caring for adult in HH | 874 | 1,345 | 1,345 | |
| 200 | Not caregiver | 57,271 | 57,271 | 57,271 | 57,271 |
| mi | In Universe, no information | 0 | 0 | 0 | 0 |
| | | | | = | 59,010 |

abswhy **UK99: PCARE** reason for your absence 6,7 all else not child leave hourcb hours looking after children in same maternity or benefit unit paternity leave 1-10 caring for no hours caring children for children hours looking after adults in same benefit unit reason for not looking for work no hours caring for other reason 0 114 200 111 adult reason for not wanting work other reason nolook 1-10 caring for adult 122 113 115 caring for a disabled or elderly person 112 121 caring for a disabled or elderly person

| UK99 | | | | | | | | | 6,7 maternity or paternity leave | abswhy eason for your absence all else not child leave hourcb hours looking after children in same benefit unit 1-10 caring for no hours caring | | | | |
|--------|-----------------------------|-----|--------------|--------|---------------------------------|-------|--------------|--------|---|---|---------------------|-----|--------------|----------------------|
| | | | | | r work | | u | | y after nme nit | 0 | no hours caring for | 118 | children 227 | for children 57,271 |
| | anting work | <>4 | other reason | nolook | ot looking fo | <>4 | other reason | hourab | hours looking aft adults in same benefit unit | penefit u | caring for adult | 1 | 6 | 874 |
| nowant | reason for not wanting work | | othe | u | reason for not looking for work | 4 | carir | ng fo | | led or | elderly person | 0 | 19 | 137 |
| | reas | 4 | carir | ng for | | abled | or eld | lerly | person | | | 0 | 23 | 334 |

UK99: PSLOT2 (pcarehrs)

CONTENTS: Hours of care for children and adults in the same benefit unit

all individuals Universe

Reference period

-1 Not in Universe

111 care for children, 0-9 hours/week 112 care for children, 10-19 hours/week

113 care for children, 20-34 hours/week

114 care for children, 35-49 hours/week

115 care for children, 50-99 hours/week

116 care for children, 100 or more hours/week

117 care for children, weekly hours vary, under 20 118 care for children, weekly hours vary, 20-34

119 care for children, weekly hours vary, 35 or more

121 care for adult only, 0-9 hours/week

122 care for adult only, 10-19 hours/week

123 care for adult only, 20-34 hours/week

124 care for adult only, 35-49 hours/week

125 care for adult only, 50-99 hours/week

126 care for adult only, 100 or more hours/week

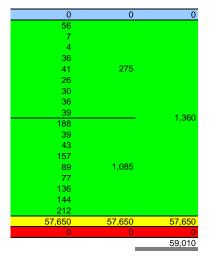
127 care for adult only, weekly hours vary, under 20

128 care for adult only, weekly hours vary, 20-34

129 care for adult only, weekly hours vary, 35 or more

200 no caregiving hours

mi missing



WARNING: PSLOT2 contains caregiving hours provided for children. If childcare is provided, ONLY childcare hours are reported, regardless of the amount of time caring for others. If no childcare is provided, hours providing care for others is given. In line with PCARE, PSLOT1 assigns care for children to the 110s and care for adults in the 120s. For those who provide care to both, the hours of care for children are reported in the 120s. (There were only 7 cases where individuals reported positive hours for both children and adults). Those with zero care hours for both children and adults are assigned the value 200.

| UK99: | PSLC | OT2 (p | carehrs) | | | | | | hourcb | | | | | | |
|--------|---------------------|-----------------------|-------------------------------------|---|-------------------------------------|--|----------------------------------|-------------------------|-------------------------|-------------------------|-------------------------|-----------------------|-----------------------|---------------------|--|
| | | | • | hours looking after children in same benefit unit | | | | | | | | | | | |
| | | | | 10 | 9 | 8 | 7 | 6 | 5 | 4 | 3 | 2 | 1 | 0 | |
| | | | | Varies - 35 hours a week or more | Varies - 20-34 hours per week | Varies - under 20 hours per week | 100 or more hours per week | 50-99 hours per week | 35-49 hours per week | 20-34 hours per week | 10-19 hours per week | 5-9 hours per week | 0-4 hours per week | 0 hours per week | |
| | | 10 | Varies - 35 hours a week or more | | | | | | | | | | | 121 | |
| | benefit unit | 9 | Varies - 20-34 hours per week | | | | | | | | | | | 122 | |
| | same ben | 8 | Varies - under 20 hours per week | | | | | | | | | | 123 | | |
| | | 7 | 100 or more hours per week | | | | | 115 | | 117 | 118 | | | 124 | |
| hourab | adult in | 6 | 50-99 hours per week | 111 | 112 | 113 | 114 | | 116 | | | 11 | 19 | 125 | |
| • | after | 5 | 35-49 hours per week | | | | | | | | | | | 126 | |
| | hours looking after | 4 | 20-34 hours per week | | | | | | | | | | | 127 | |
| | rs loc | 3 | 10-19 hours per week | | | | | | | | | | | 128 | |
| | hon | 2 | 5-9 hours per week | | | | | | | | | | | 129 | |
| | 1 (| 0-4 hours per week | | | | | | | | | | | | 129 | |
| | | 0 | 0 hours per week | | | | | | | | | | | 200 | |

| UK99: | PSLC | T2 (p | carehrs) | | hourcb hours looking after children in same benefit unit | | | | | | | | | | |
|--------|---------------------|-------|-------------------------------------|--|--|--|----------------------------------|-------------------------|-------------------------|-------------------------|-------------------------|-----------------------|-----------------------|---------------------|--|
| | | | | 40 | | | | _ | | i i | | | 1 1 | | |
| | | | | 10 | 9 | 8 | 7 | 6 | 5 | 4 | 3 | 2 | 1 | 0 | |
| | | | | Varies - 35 hours a week or more | Varies - 20-34 hours per week | Varies - under 20 hours per week | 100 or more hours per week | 50-99 hours per week | 35-49 hours per week | 20-34 hours per week | 10-19 hours per week | 5-9 hours per week | 0-4 hours per week | 0 hours per week | |
| | _ | 10 | Varies - 35 hours a week or more | 0 | 0 | 0 | 0 | 0 | 0 | 0 | 0 | 0 | 0 | 188 | |
| | ij. | 9 | Varies - 20-34 hours per week | 0 | 0 | 0 | 0 | 0 | 0 | 0 | 0 | 0 | 0 | 39 | |
| | same benefit unit | 8 | Varies - under 20 hours per week | 0 | 0 | 0 | 0 | 0 | 0 | 0 | 0 | 0 | 0 | 43 | |
| | ame b | 7 | 100 or more hours per week | 0 | 0 | 0 | 0 | 0 | 0 | 0 | 0 | 0 | 0 | 157 | |
| hourab | adult in s | 6 | 50-99 hours per week | 0 | 0 | 0 | 0 | 1 | 0 | 0 | 0 | 0 | 0 | 89 | |
| hot | | 5 | 35-49 hours per week | 0 | 0 | 0 | 0 | 0 | 0 | 0 | 0 | 0 | 0 | 77 | |
| | hours looking after | 4 | 20-34 hours per week | 0 | 0 | 0 | 0 | 0 | 0 | 0 | 0 | 0 | 0 | 136 | |
| | ırs loo | 3 | 10-19 hours per week | 0 | 0 | 0 | 1 | 0 | 0 | 1 | 1 | 0 | 0 | 144 | |
| | þo | 2 | 5-9 hours per week | 0 | 0 | 0 | 0 | 2 | 0 | 0 | 1 | 0 | 0 | 116 | |
| | _ | 1 | 0-4 hours per week | 0 | 0 | 0 | 0 | 0 | 0 | 0 | 0 | 0 | 0 | 96 | |
| | | 0 | 0 hours per week | 56 | 7 | 4 | 35 | 38 | 26 | 29 | 34 | 26 | 13 | 57,650 | |