#### TW05: sample

Universe Reference period

#### all individuals calendar year 2000

#### -1 Not in Universe

Emp; mainly employed Not empl; student without employment Not empl; student with marginal employment Not empl; housewife without employment Not empl; housewife with marginal employment Not empl; handicapped person without employment Not empl; handicapped person with marginal employment Not empl; unemployed without employment Not empl; unemployed with marginal employment Not empl; other, over 65 without employment Not empl; other, over 65, with marginal employment Child; in education Child; not (yet) in education In Universe, no information

0 0 0 0 20,260 20,260 20,260 4,333 4,582 249 4,771 5,698 , 927 1,312 1,538 17,719 46,386 226 758 1,201 443 534 4,700 4,166 4,997 8,407 8,407 3,410 46,386

### TW05: sample

mi

TW05	i: sa	Imple		age age							
			0-5	6-	14		-64	>=	:65		
				schoo	ol-age	worki	ng-age	eld	erly		
			under		rt-time	with pa	<i>ttime</i> art-time	with pa	<i>time</i> art-time		
			school-age	emplo 2	yment 1	emplo 2	oyment	emplo 1	oyment 2		
				no	yes	no	yes	yes	no		
		1 employer									
		2 employee			mployed	mainly employed adults					
		3 own-account worker		child	dren						
at	status	4 unpaid family worker									
emplstat	employment	5 unemployed					unem	ployed			
U U	emplo	6 children (under 6 year olds)	children	not yet in e	ducation						
		7 students	child	ren in educ	ation		in edu	ication			
		8 housewives		n not in ed		housewifes					
	9 others		(ha	andicapped	1?)	handio	erly				

			age						
0-5		14	age	-64	I	CE.			
0-5	-			• •	>=65 elderly				
		ol-age		ng-age		,			
under		<i>tim</i> e art-time		<i>time</i> art-time		<i>time</i> art-time			
school-age		yment		yment		yment			
, i i i i i i i i i i i i i i i i i i i	2	1	2	1	1	2			
	no	yes	no	yes	yes	no			
	0	0	640	18	30	3			
	0	0	14137	336	109	14			
	0	0	2710	171	590	21			
	0	0	1297	42	136	6			
			755	442	1	3			
0	0	0							
0	4997	0	4333	248	1	0			
0	0	0	4761	252	675	10			
2668	742	0	1312	226	4166	534			

### TW05: PUMAS

Universe age>=15 Reference period calendar year 2005

-1	Not in Universe	8,407	8,407	8,407	8,407
111	Emp; mainly employed, full-time	19,531	20,142		
112	Emp; mainly employed, part-time	611	20,142	20,260	
181	Emp; mainly employed, soldiers	118	118		
221	Not empl; student with marginal employment	248	4,582		
222	Not empl; student without employment	4,334	4,362		
231	Not empl; housewife with marginal employment	262	5,698		
232	Not empl; housewife without employment	5,436	5,090		37,979
241	Not empl; handicapped person with marginal employment	226	1,538	17,719	
242	Not empl; handicapped person without employment	1,312	1,556	17,719	
271	Not empl; unemployed with marginal employment	445	1,201		
272	Not empl; unemployed without employment	756	1,201		
291	Not empl; other, over 65, with marginal employment	534	4,700		
292	Not empl; other, over 65 without employment	4,166	4,700		
mi	In Universe, no information	0	0	0	0
					46,386

COMMENT: A person aged 15 or over is defined mainly employed during the reference year if one of the following requirements is satisfied:

- has earned more than NT\$ 95,000 during the last 6 months, or has worked as an employer or self-employed without recorded pay; or

- is on paid leave due to certain reasons; or

- has worked more than 15 hours per week (for full-time employees) or more than 3 hours per day (for unpaid family workers); or

- is attending an evening school but has worked as part-time employee during more than 6 months and has earned at least NT\$ 95,000 in the year.

TWO	05: P	UMA	S										age		]		age	
												>=	age :15	<15		>=	age =15	<15
						lult				lult								
						<i>part</i> with pa				<i>time</i> art-time								
							yment	child			yment	child						
						1	2			1	2							
												yes	no		4	yes	no	
		1	mainly employed	emplocc	occupation	10	soldiers					18	89			0	118	
		•	empl	dwə	occup	<>10	others	others				112	111			611	19531	
	6					5	unemployed					271	272			445	756	
emp	activity status		pe		s	6	children (under	6 yea	ar olds	5)			-	-			-	
empunemp	ivity :		ploye	ť	statu	7	students					221	222			248	4334	4997
er	act	2	ly em	emplstat	nent	8	housewives					231	232	-1		262	5436	0
			not mainly employed	em	employment status	9	others (6-14 year olds, above 65 year olds & handicapped persons)	age	age 	<65	non elderly	241	242			226	1312	3410
			-			J	others year old 65 year handic pers	э́е		>=65	elderly	291	292			534	4166	

# TW05: PSLOT1 CONTENTS: Number of weeks covered by social insurance

Universe	all individuals
Reference period	calendar year 2005

-1	Not in Universe	8,407	8,407	8,407
0	<0 weeks>	16,456	16,456	
4		20		
9		39		
13		55		
17		64		
22		54		
26	<number of="" weeks=""></number>	129	04 500	27.070
30	<number of="" weeks=""></number>	71	21,523	37,979
35		73		
39		39		
43		56		
48		26		
52		20,897		
mi	In Universe, no information	0	0	
				46,386

COMMENTS: Note that this is positive for the largest part of the employed persons (including the marginally employed) and zero for the largest part of the not employed. Selecting employed persons only (both mainly employed and marginally employed), this can be used as an approximation of number of weeks worked.

TWO	5: PSL	.OT1							ge			а	ge		
									ge				ge		
								>=15		<15	>=15			<15	
								adult				adult			
								empunemp activity status				empunemp			
							1 2				1 or 3	activity statu I	5		
										child	1013	not mainly	z / employed	child	
									time				ttime	•••••	
							mainly		art-time		mainly		art-time		
							employed	1	2		employed	1 2			
								yes	no			yes	no		
	social insurance					1 month					3	15	2		
					2	2 months					7	29	3		
	Isur		ace	5113	3	3 months					9	43	3		
	al ir		urnâ		4	4 months					15	48	1		
	soci		ins	IS eocial incurance	5	5 months					9	44	1		
ų v	ď	>0	social insurnace	nths		6 months	round	(imonths *	4 333)		116	7	6		
inssoc	status	-0		imonths	2 7	7 months	round	(months	4.000)		67	3	1		
ŗ			covered by	imo imonthe	8	8 months					69	1	3		
	-uo		vere	ž		9 months					35	2	2		
	s be E 0 0   uos uos uos uos uos uos   uos uos uos uos uos   uos uos uos uos uos   uos uos uos uos   uos uos uos uos   uos uos uos uos   uos uos uos uos   uos uos uos uos   uos uos uos uos   uos uos uos uos   uos uos uos uos								52	2	2				
									22	0	4				
					12	2 12 months					16884	235	3778		
	.=	. <u>e</u> 0 not covered by social insurance				0		-1	2972	1286	12198	8407			

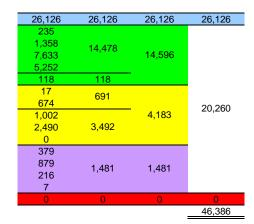
### TW05: PACTIV

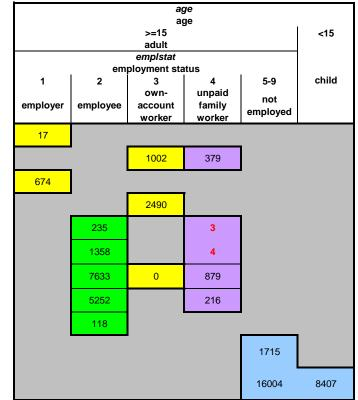
Universe	age>=15 & mainly employed
Reference period	calendar year 2005

#### -1 Not in Universe

- 111 Empl; agricultural employee
- 112 Empl; non agricultural administrative or professional employee
- 113 Empl; non agricultural clerk, salesperson or service person
- 114 Empl; non agricultural industrial labourer
- 189 Empl; soldier
- 211 Self-Empl; agricultural employer
- 212 Self-Empl; non agricultural employer
- 221 Self-Empl; agricultural own-account worker
- 222 Self-Empl; non agricultural own-account worker
- 229 Self-Empl; own-account worker, indist
- 411 Oth Emp; upaid family worker; agricultural own-account worker
- 412 Oth Emp; upaid family worker; clerk, salesperson or service person
- 413 Oth Emp; upaid family worker; industrial labourer
- 419 Oth Emp; upaid family worker; indist
- mi In Universe, no information

TW05:	PAC	TIV							ag			
									ag >=15	je		<15
									adult			<15
									emplstat			
								em	oloyment sta	atus		
							1	2	3	4	5-9	child
									own-	unpaid	not	
							employer	employee	account	family	employed	
·			-						worker	worker	ompioyee.	
					1	agricultural employer	211				_	
					2	agricultural own-account worker			221	411		
		ъ		itus	3	non agricultural employer	212			_	-	
		loye	ç	ic sta	4	non agricultural own-account worker			222		_	
~	<sub>دی</sub> 1	/ emp	empisoc	mono	5	agricultural employees		111		419		
dmənudmə	/ stat	mainly employed	er	soco-economic status	6	non agricultural adnministrative & professional employees		112		415		
empu	activity status -	5		soc	7	clercks, salespersons & service persons		113	229	412		
	σ				8	industrial labourers		114		413		
					9	soldiers		189				
	2	not mainly employed	parttime	with part- time	1	yes					-1	
	2	not n empl	part	with tir	2	no						





## TW05: POCC

Universe Reference period age>=15 & mainly employed calendar year 2005

## -1 Not in Universe

- 0 soldiers
- 1000 legislators, government administrators, business excutives & managers
- 2000 professionals
- 3000 technicials & associate professionals
- 4000 clercks
- 5000 service workers & sales workers
- 6130 agricultural & animal husbandry workers
- 6140 forestry workers
- 6150 fishing workers
- 7000 production workers
- 8000 machine operators & related workers
- 9000 laborers
  - mi In Universe, no information

26,126	26,126	26,126
118		
1,018		
1,394		
3,402		
2,187		
4,131	20,260	
1,470	20,200	20,260
17		
115		
2,123		
3,111		
1,174		
0	0	
		46,386

40,	000	

TW05: POCC					age age				age age					
					>=15	<15		>	=15	Je	<15			
					adult				dult					
					empunemp				unemp					
					activity status				y statu					
				1	2		1		2	2				
					not mainly employed	child		not		employed	child			
				mainly	parttime		main	v		time				
				employed	with part-time		emplo	ed	with pa	art-time				
									1	2				
			legislators, government administrators, business		yes no	I			/es	no				
		1	excutives & managers				1018							
		2	professionals			1394								
		3	technicials & associate professionals				3402							
		4	clercks	emplocc *			2187							
	~	5	service workers & sales workers	1000			<b>413</b> ′							
200	upation	7	production workers				2123							
emplocc	cupa	8	machine operators & related workers				311							
e	ö	9	laborers				1174							
		10	soldiers	0			118							
		61	agricultural & animal husbandry workers	6130			1470							
		62	forestry workers	6140			17							
		63	fishing workers	6150			115							
		0	not employed		-1			1	715	8407	16004			

**TW05: PIND** Universe Reference period

age>=15 & mainly employed calendar year 2005

-1	1	Not	t in I	Uni	iverse

1010	agriculture, animal husbandry and hunting
1020	forestry workers
2000	fishing workers
3000	minimg & quarrying
4000	manufacturiing
5000	electricity, gas & water
6000	contruction
7000	commerce
8000	accommodation & eating/drinking places
9000	transport, storage & communication
####	finance & insurance
####	real estate, renta, leasing & business service
####	public administration
####	educational services
####	health care and social welfare services
####	cultural, sporting, recreational & other services
mi	In Universe, no information

26,126	26,126	26,126
1,491		
20		
128		
19		
5,105		
115		
1,705		
3,483	20,260	
1,281		20,260
982		
726		
771		
986		
987		
574		
1,887		
0	0	
		46,386


TW05: PIND			age		age age				
			age >=15 adult <i>empunemp</i> activity status	<15				<15	
		1 mainly employed	2 not mainly employed <i>parttime</i> with part-time 1 2 yes no	_ child	1 employed	not em part with pa 1 yes	time	child	
	1 agriculture and animal husbandry	1010			1491				
	2 forestry	1020			20				
	3 fishing	2000			128				
	4 minimg & quarrying	3000			19				
	8 manufacturiing	4000			5105				
	33 electricity, gas & water	5000			115				
	38 contruction	6000			1705				
	44 trade	7000			3483				
g	50 accommodation & eating/drinking places	8000			1281				
emplind	53 transport, storage & communication	9000			982				
er	. <sup>2</sup> 62 finance & insurance	10000			726				
	66 real estate & rental & leasing	11000			154				
	69 professional, scientific & technical services	11000			617				
	79 educational services	13000			987				
	81 health care and social welfare services	14000			574				
	84 cultural, sporting & recreational services	15000			326				
	92 other services	15000			1561				
	98 public administration	12000			986				
	0 none		-1			1715	16004	8407	

### TW05: PTYPEWK

Universe	age>=15 & mainly employed
Reference period	calendar year 2005

#### Not in Universe -1

- 100 Private
- Publ; general government Publ; public enterprises Publ; soldiers 211
- 221
- 281
- In Universe, no information mi



TW05: PTYPEWK			[			age age							age age							
				>=15				<15	>=15					<15						
									ac	lult						ac	lult			
										olstat							olstat			
									employm	ent status						employm	ent status			
							1	2	2	3	4	5-9		1	2	2	3	4	5-9	
								empl		own-	unnaid		child		empl		own-	unnaid		child
							employer		locc Dation	account	unpaid family	not		employer	emp occup	10CC Nation	account	unpaid family	not	
							employer	10	<>10	worker	worker	employed		employer	10	<>10	worker	worker	employed	
								soldier	other						soldier	other				
		, pe	t	_ ح ق	1	public enterprises			221							445				
٩	sn	t mainly employed	emplact	sector o activity	2	general government		280	211			_			117	1573				
dwəundwə	ty status	e	Ű	S I	3	others			100					691	1	12460	3492	1481		
emp	activity	o not mainly employed	parttime	with part-time employment	1	yes						-1							1715	
		not m empl	part	with pa emplo	2	no						-1							16004	8407

# TW05: PFULPAR

Universe Reference period age>=15 & employed calendar year 2005

- -1 Not in Universe
- 100 Full-time
- 200 Part-time
- mi In Universe, no information

24,411	24,411	24,411
19,649	19,649	21,975
2,326	2,326	21,975
0	0	0
		46,386

TW05: PFULPAR		age age		age age			
		=15 Jult	<15	>= ac	<15		
		<i>ttime</i> employment	child		<i>parttime</i> part-time employment		
	1 yes	2 no		1 yes	2 no		
empinemp activity status 2 not mainly employed	200	100		611	19649		
e action of the state of the st	200	-1		1715	16004	8407	