1 Not in Universe 11 Emp. FT We employment support programs 112 Emp. FT We employment support programs 112 Emp. FT We employment support programs 120 Emp. self-employed 131 Emp. PT who employment support programs 140 Emp. unguad work in family business 140 Emp. unguad work in family business 140 Emp. unguad work in family business 140 Emp. unguad senice 199 Emp. various employment activities 190 Emp. various employment activities 10 Not Emp. related. 198 Emp. valous employment activities 21 Not Emp. double (Emp. housease) 21 Not Emp. double (Emp. housease) 22 Not Emp. double (Emp. housease) 22 Not Emp. double (Emp. housease) 22 Not Emp. ten's to look have (Empadi et al or viol outer paid) 22 Not Emp. double (Emp. ten's) you to look have (Empadi et al or viol outer paid) 22 Not Emp. double (Emp. ten's) you to look have (Empadi et al or viol outer paid) 28 Not Emp. double (Emp. double et al or viol outer paid) 29 Not Emp. double out et al or viol outer paid et al

923 Indist; in education & unpaid family work 930 Indist; housecare & employed 960 Indist; family or sick leave (paid and/or unpaid) & employed

993 Indist; various non-emp & unpaid family work 998 Indist; various emp & non-emp activities 999 Indist; emp & non-emp activities all <=6 mos mi missing

FI00: PUMAS Unive all individuals

% employed = 44.92%



COMMENT, Questions relevant to PUMAS were asked of all individuals except those born during the reference year (who have <12 months of activities to report). There are 317 children in the data who are <1 year old. They have been recoded to 258 (feet Emp; other activity, n.e.; to be consistent with all other children who have not yet started school.

LesPerior How study. See

The variable is necessary from the number of mouths egged in each of the projecting activities during 500; military survice, it lifers dependent employment, and see that the study is a feet of the projection of the sample. For example, if an individual is employed for a nouth, which socials is 6.3 percent of the sample. For example, if an individual is employed for a nouth, will employe for a nouth, which socials is 6.3 percent of the sample. For example, if an individual is employed for a nouth, will employe for a nouth, will employ a nouth, will employe for a nouth, and is expected an individual and the nouth of the nou

															SUM	N (varm,			<= 6 r s,avus,	month 6 mo month no FT pasa,	alak, op	vice		uut, sald																		>6 i	omo FT emp			FIOD: PUMAS
0 no			only	1 activity	7-12		month																mo	ore than	l activi	tv repor	ted in :	some/a	all mor	nths												si >0 empl	۰			
activities in			su	M(varm,	pako, yri	it,paos,a	avus)																	SUM(pa	sa,e/ak	k,opis,o	mak,tyi	ot,mu	ut, salo)	}	:5											npl support	2			
eporte d		not prima	ily emplo	yed			prim	ኤ arily en	ployed										ne	on-em	ployme	nt activ	& ties (w	or w/o	employ	/ment)											emple		o t activiti	ies only	,		on			
eno obse	total	sa,elak,opi: I # months					moi	<i>yrit</i> nths se	lf-emp										Tot	al#ac				paos, au femploy		ctivities										te			arm,pak of FT er		ient					
vations>	6 #em	primari	>6 ily not em	ployed				j, no self-		ă							both e	mployr	nent &		mploys	ment act	ivities							no	n-empi		t activit	ies only	,	no FT		tivity	som		np activi	ity				
	p months -year infor	monti	elak hs in retin	ement	i				employ	2	:								# mon	yrit iths se	lf-emp				ı						mor		retirem	ent	1		<i>yrit</i> s self-er	mp I		yri mos se	elf-emp					
	# emp months = # non-emp months < full-year information w/ no clear main activity (>6 mos	<=6	no retire		% % m	not p	arimarily mployed	/ FT	primar empl	ily FT							<=6 m	Å ios self	-emp							>6 m	nonths		тр		<=	j, 6 mo re	etired		>6 m	<=6 mos	å s self-en	mp of	<=6 m	å ios self mp	>6 mo					
	np months		opis nths educ		o retired		paos ths PT o		tyt) mos ir sup	kk emp							# mon	paos ths par	t-time							mont	e/a ths in r		nent			opis			o retired	# mos	aos part-tim	os self-em	# mo:	sos s part- me	paos # mos p	s part-				
	nain activi		ŝ		š			K mo PT	ě						ŝ								ě				ĵ,		% *			ŝ		ž		å =6 mos	% >6 m	nos To	å >6	o 6 mos	0	ě				
	ty (>6 mos		mo educ omak		mo educ	PT emp	p o	emp rtykk os in	empl support	no empl sup					months	s						>6 mo	elak				mos re opis		mos retir			mo ed omak		- mo e que		PT avus mos in	tytyi mos	f kk in	6 mos PT	PT ytykk nos in		some PT				
	5		houseca	re y		fam.bu	s su	oport o	a	support			# £	month	s unpai	d famil		አ አ				month	s in reti	irement	>6	me	onths e	educ	>6 be			s hous	ecare	v ₆	Ш	family	supp Supp	p sort o	sı.	emp upport						
			ousecare	>6 mo h			empl s	no empl support			<=6 n	nonths (family v	rork	>6 mor		ipaid fa	mily w	ork			os retir	red	>6 mos r		os educ	cation	>6 mos e	,		house	care	>6 mo h		>6 mos	empl sup	no empl	empl sup	no empl suppo						
		months pai	d sick lea	ousecare		<=6 mo unpaid fam bus	1	support				months	in retin	ement	l _v	m	onths i	n retire	ment	v		mon	ths edu	ю	retired	month	s hous	ecare	education	mo	nths p	nid sick	leave	ousecare		unpaid family wor	pport	empl support	pport	support						
		-6 mos pa		6 >6 paid		n bus	-						s retire	ed	6 >6 mo:		:=6 mo:		d	6 >6 mo:	<	=6 mos). educat	ion	6 >6 mo	<=6	Å s mos secare	6 >6 mo		<6	mosp	aid lea	ve ·	6 ×6 paid		illy work										
		pasa+:		leave (sic									pis hs educ	,	s retired		op			s retired	п	or nonths I		are	s educatio	mont	asa hs paid : leave	shousecar			pasa month			leave (sic												
		â.		ck, matern								â		3			â			% *		ŝ		% %	3	ŝ		% n			â		% %	ck. matern												
	<=	6 mo unpa muut		ity, patem 5 mo paid .							<=	6 mos e		on S	-	<=6	oma		n	6 mos edu	cet	mos h		6 mos hou		pasa+ month		ost-year p		۰	=6 mo muu		6 mo paid	ity, patem												
	mo	onths other	activity &	ity, parent & unpaid u							m	onths h	ousecar	re s		mor	iths ho	usecar	۰ ۵	cation	mont	hs paid Å	sick le	ave Scare		& uni	paid eave	aid leave (monti	hs othe	r activi	ty unpaid I	ity. parent												
Ш		other	% other	al) Inpaid lear							<=6	mos ho	usecare	of mos h		<=6 m		secare	>6 mos r		< mos	t-year p	aid leav	most-yea		<=6 m	no &	sick, mater			other 4		eave (sick	8												
	ur	tyot months nemployme	activities	ve (sick, m							mo	pasa inths pa leave	id sick	ousecare		nonths	<i>pasa</i> paid si	ick leav	ousecare		month	pasa+s ns paid sick lea	s unpai	ar paid leav		monti othe	hs 5	rnity, pater		une	tyot month: mployr	i nent	, maternity activities													
Ш	å.	>6 m		aternity, p							< me	ĥ ost-year		% %		< mos	ĝ t-year j	paid	x6 mos			Å 6 mo les		% (sick, ma		å en 6 mos	d leave (si >6 >6 n	nity, parer		<=6 <=6 mo	unemp		, paternity.													
Ш	mo unem	tytyk	p k	atemity, pa							F	leave lasa+sa/	6	nos paid M			leave sa+sa/o		t-year pak			muut		aternity, pa		other SUM(p asa,ela	ck, materr)tai)		mo unemp	tyt	/kk	, parental)													
		mos in suppo	emp ort •	arental)							unpa	nths pai	id & leave	eave (sick			ths lea	ve &	d leave (si			enths ot activity		aternity, po		total #	nity, paterr activities			P	mos i sup	port o														
		9	no empl								<=6	mo leav	e mop	maternity			on no leav	26 mop	ck, materr		ac	mos oth tivities pasa,ela	3	arental) ave (sick, r							empl support	no empl														
		ipport	support								mon	muut ths othe	aid & unp	v. paternit		monti	nuut ns othe	said & unp	nity, paters		pis,or	nak,tyot it,salo) # monti	m j	maternity.		both emp & non-emp	ntarj)				pport	support														
												ctivity o	paid leave	v. parenta		ĝ		>6 >6	nity, parer		non-e			paternity.		emp																				
											<= 6	mos oth	(sick, mat 6 mos oth	5		= 6 mo activ	ities	(sick, mat 6 mos oth	ntal)		emp non-e	mp 1		, parental)																						
											mo	yot nths nploym	ternity, par er activitie		o t	UM(pa: pis,om otal # n no	ak,tyot, nonths	er activitie			mos em	tk in																								
											ŝ	ent V	ternity, pa			emplo	ment v 6	ternity, pa			supp	ort																								
											<=6 mo u	>6 mo	rental)			emp w/ non-emp	both emp & non-emp	rental)			empl support	no empl support																								
											9 ,	tytykk nos in emp				on-emp	& non-en				port	support																								
Ш											s y	upport					ŧ																													
Ц				Щ	Щ						upport	no empl support	Ш	Ц	Ц																			Ц	Ц				Ц				Ц		1	_
																																				140	131	131	19	13	120		ᄚ	Armed	15+ adult isco88 profession	
3	999	272	29	26 26	21 22	19	: :	13	- 11	± :	99	27	26 29	23	21	140	998	99	93	91	13	13	99	960	91	98	99	93	91	29	27	27	26 29	231		9 0	2	1 0	9	, _	0	112	111	other	sion **	
	99	72	7 8	31	1 0	9 8	5 8	2	2	1 6	9	3 7	8 2	1 2 1	0	ō	8	<u>ت</u> ا	5 6	3 3	12	1 8	92	8 8	2	8	7 8	9 9	3 3	99	72	1	8	4	O									Į ą	6-14 school	Mavu
																																												90100	pre 16	
298																																													0 newborn	
0 0	0 - 0	0	0 0	000	- 0			۰	0		0 0		0 0	0 0	0	۰	0	0 0	0 0	0 0	0	0 0	0	000	0 0	0 0	0 0	0 0	0 0	0	0	0	0	0 0			0		0 0		0		2 0	Armed	prof	
0 0	424	116	1,027	350 376	3,866 2,471	71 9	2 8	253	1	77	42	18	12	0 7	178	2	0	0 0	0 -1	0 6	0	2 4	. 0	- o s	104 57	145	0 23	00	22 75	1	0	8	0	19	16		0	7	- 0	_	ði.	- ts	7,917	other	15+ adult iscoss profession	
0 0	o o 5		615	0 0 0	3,057	0 0		0	0	0	0 0	0	0 0	۰ .	. 0	0	0	0 0	0 0	0 0	0	0 0	0	000	0 0	0 0	0 0	00	0 0	0	0	0	3	0 0 0	0										School 84	
0 0		0	1,801	0 0 0	0 0	0 0		0	0	0	0 0	0	0 0	0 0		0	0	0 0	0 0	0 0	0		0	000	0 0	0 0	0 0	0 0	0 0	0	0	0	0	0 0	0									_	pre-	
31			<u> </u>																															11										_	newbor 0	
Ĺ																																													š	

FI00: PWEEKTL

CONTENTS: Includes weeks in military service, full-time dependent employment, part-time dependent employment, self-employment, unpaid work in family business, and paid leave (maternity, parental, and sick).

Univ= all individuals

-1 No	ot in Universe
0	
4	^
9	<# weeks in employment>
13	<i>Ш</i>
17	<i>Soft</i>
22	du
26	Θ
30	
35	90
39	× +
43	#
48	
52	
1004	at least 4 weeks in employment
1009	at least 9 weeks in employment
1013	at least 13 weeks in employment
1017	at least 17 weeks in employment
1022	at least 22 weeks in employment
1026	at least 26 weeks in employment
1030	at least 30 weeks in employment
1035	at least 35 weeks in employment
1039	at least 39 weeks in employment
1043	at least 43 weeks in employment
1048	at least 48 weeks in employment
mi mi	ssing

-	-
12,936	12,936
331	
421	
403	
282	
425	
438	3,704
284	
272	
261	
341	
246	
10,997	10,997
1	,
7	
23	
22	
8	
36	204
24	
34	
20	
14	
15	
 -	-
	27,841
	<u> ۲۱,0+۱</u>

WARNING: Because it is not possible to determine if two employment activities are concurrent, it is impossible to determine total weeks worked for those with less than full-year employment in two or more jobs. For these case, the number of weeks in the longest employment activity is provided and is coded as 1000+# weeks in longest activity (204 cases).

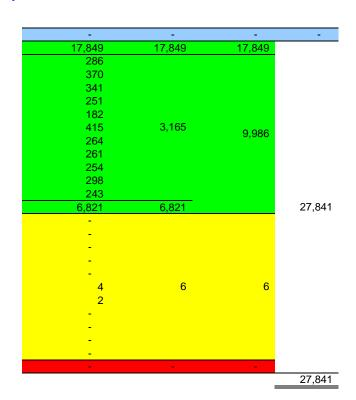
F100:	PWI	EEKT	L														
			.n	t,paos,avu	ngest ictivity		o full-year ıt activity	iko>0)+(yri)+(avus>0) a>0)	oloyment ties	~1	part-year nt activities	pako,yrit,p pasa,elak,o yot,muut,s o}	months activities	>12	at least 1 month with 2 or more activities	1000 + ROUND [MAX {varm,pako,yrit,paos,avus,pasa} * 4.33]	204
ikavu	age	>0	not newbo	ırm,pako,yri s,pasa}	ation of lo oloyment a	1-11	loyed, ploym	(<i>varm</i> >0)+(<i>pa</i> <i>t</i> >0)+(<i>paos</i> >0 +(<i>pasa</i>	total # emp activit	>1	multiple employmer	SUM{varm, aos,avus,p pis,omak,t	total# ı reported	12	exactly 1 year of reported activities	ROUND [SUM {varm,pako,yrit,paos,avus,pasa}*4. 33]	662
				8	dur					1 (only 1 e	mployment a	ctivity				3,359
				MAX{v		12	at least	1 job is fu	ıll-year							52	10,680
	-	0	newl	oorn		0	no emp	loyment								0	12,619 317

FI00: PWEEKFT

CONTENTS: Weeks in full-time dependent employment and military service.

Univ= all individuals

	Not in Universe	
0	<zero weeks=""></zero>	
4		
9		
13	Δ	
17	ske	
22	We.	
26	of 1	
30	#	
35	<exact #="" of="" weeks=""></exact>	
39	ěγ	
43	V	
48		
52		
1004	at least 4 weeks	
1009	at least 9weeks	
1013	at least 13 weeks	
1017	at least 17 weeks	
1022	at least 22 weeks	
1026	at least 26 weeks	
1030	at least 30 weeks	
1035	at least 35 weeks	
1039	at least 39 weeks	
1043	at least 43 weeks	
1048	at least 48 weeks	
mi	missing	



WARNING: Includes only weeks in full-time dependent employment and military service; weeks on paid leave, self-employment, and unpaid family business are not included since there is no information about whether these activities are full-time.

WARNING: Because it is not possible to determine if full-time employment and military service are concurrent, it is impossible to determine total weeks worked full-time for those with less than full-year employment in both activities. For these case, the number of weeks in the longest employment activity is provided and is coded as 1000+# weeks in longest activity (6 cases).

FI00:	PWE	EKF	-T										pako	
												months in full-t	time dependent e	employment
												0	1-11	12
												0 months	1-11 months	12 months
					AICe –	0	0 months	3				0	ROUND [<i>pako</i> *4.33]	
			vborn		military serv			n,pako,yrit, s,pasa,elak ak,tyot,muu salo}	onths of activities	12	only 1 activity per month	DOUND	ROUND [(varm+ pako)*4.33]	52
ikavu	age	>0	not newborn	2	Months in Manager	-11	1-11 months	SUM(varm,pako,yrit, paos,avus,pasa,elak ,opis,omak,tyot,muu t,salo}	Total # months reported activiti	>12	>1 activity per month	ROUND [varm*4.33]	1000 + ROUND [max(varm, pako)*4.33]	
					= -	12	12 month						52	
		0	new	born						•			0	

	0 months 1-11 months										
17,532	3,013										
	80	6,749									
110	6										
	34										
	317										

FI00: PWEEKPT

CONTENTS: Weeks in part-time dependent employment.


Univ= all individuals

-1 Not in Universe
0
4
9
13
17
22
26
30
35
39
43
48
52
mi missing

-	-	-	-
26,571	26,571	26,571	
113			
131			
131			
113			
138			
92	907	4.070	27,841
32		1,270	
49			
36			
43			
29			
363	363		
-	-	-	-
			27,841

WARNING: Includes only weeks in part-time dependent employment; weeks on paid leave, selfemployment, and unpaid family business are not included since there is no information about whether these activities are part-time.

FI00:	: PW	VEEK	(PT					
			Ē		nths in endent ent	0	0 months	0
Ð	Ð	>0	not newborn	baos	number of months in part-time dependent employment	1-11	1-11 months	ROUND [paos*4.33]
ikavu	age		u		numbe part-ti en	12	12 months	52
	-	0	new	born	ı			0



FI00: PSLOT1

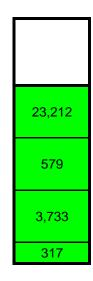
CONTENTS: Weeks in self-employment.

Univ= all individuals

-1 Not in Universe
0
4
9
13
17
22
26
30
35
39
43
48
52
mi missing

-	-	-	-
23,529	23,529	23,529	
23			
45			
60			
44			
169			
67	579	4.040	27,841
34		4,312	
23			
34			
51			
29			
3,733	3,733		
-	-	-	-
			27,841
		_	


FI00: P	'SLO	Γ1					
		Ē		nths in nent	0	0 months	0
ikavu	ရှိ ၁၀	not newborn	yrit	number of months in self-employment	1-11	1-11 months	ROUND [<i>yrit*</i> 4.33]
		bu		numbe self-	12	12 months	52
	0	new	borr	1			0




FI00: PWEEKUP

Univ= all individuals

-1 Not in Universe
0
4
9
13
17
22
26
30
35
39
43
48
52
mi missing



F100:	PW	EEK	UP					
ikavu	age	>0	not newborn	tyot	months in unemployment	0 1-11	0 months 1-11 months	0 ROUND [tyot*4.33]
ika	Ø		not		mem	12	12 months	52
		0	newk	orn				0



FI00: PCARE

CONTENTS: Weeks on paid leave or weeks spent without work for family or sickness.

Univ= all individuals

-1	Not in Universe	
0	<zero weeks=""></zero>	
4		
9		
13	٨	
17	ks	
22	99	
26	<i>γ</i> ν	
30	#	
35	<exact #="" of="" weeks=""></exact>	
39	ě	
43	V	
48		
52		
1004	at least 4 weeks	
1009	at least 9weeks	
1013		
1017		
1022		
1026		
1030		
1035		
1039		
1043		
1048		
mi	missing	

<u> </u>	<u> </u>		-
26,641	26,641	26,641	
193			
197			
137			
88			
77			
76	1,071	1 106	
64		1,186	
77			
73			
73			
16			
115	115		27,841
-			
2			
2 2 1			
1			
4			
	14	14	
1			
1			
1			
1			
1			
-	-	-	27 044
		_	27,841

COMMENT: Weeks in paid sick leave include leave for sickness or maternity, while weeks in unpaid leave include maternity, paternitry, parental and sick leave.

WARNING: Because it is not possible to determine if paid and unpaid leave are concurrent, it is impossible to determine total weeks in leave for those with less than full-year in both paid and unpaid leava. For these case, the number of weeks in the longest leave is provided and is coded as 1000+# weeks in longest activity (14 cases).

FI00:	PCA	RE											<i>salo</i> re (maternity, pa arental, sick)	ternity,
												0 0 months	1-11 1-11 months	12 12 months
					ity leave	0	0 months	3				0	ROUND [salo*4.33]	
			porn	_	or matern			ako,yrit, asa,elak, yot,muut }	nths of	12	only 1 activity per month	DOUND	ROUND [(<i>pasa</i> + <i>salo</i>)*4.33]	52
ikavu	age	>0	not newborn	pasa	months in paid sick or maternity leave	1-11	1-11 months	SUM{varm,pako,yrit, paos,avus,pasa,elak, opis,omak,tyot,muut ,salo}	Total # months of reported activities	>12	>1 activity per month	ROUND [pasa*4.33]	1000 + ROUND [max(pasa, salo)*4.33]	
	_				months	12	12 month	ıs					52	
		0	newbo	orn								0		

<i>salo</i> unpaid leave (maternity, paternity, parental, sick) 0 1-11 12							
0 months	1-11 months	12 months					
26,324	745	95					
158	178						
10	14	0					
	0						
317							

FI00: PACTIV

CONTENTS: Status in employment in main job.

Univ= retired or performed any work during 2000

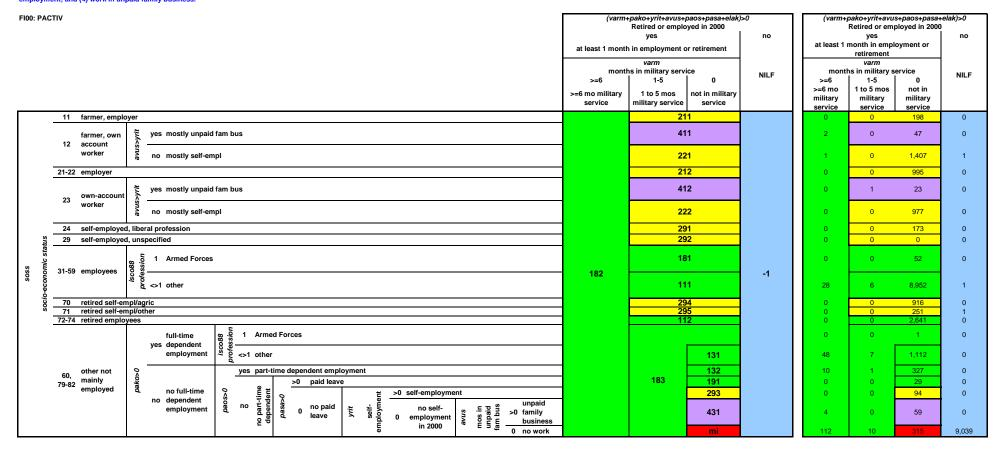
-1	Not in Universe	9,042	9,042	9,042	9,042
111	Emp; paid employment	8,958	11,599		
112	Emp; retired from paid employment	2,641	11,555		
131	Emp; full-time paid employment, < 6 mos	1,112	1,439		
132	Emp; part-time paid employment, < 6 mos	327	1,400	13,343	
181	Emp; regular armed forces	52		13,343	
182	Emp; military service	205	276		
183	Emp; regular armed forces or military, < 6 mos	19			
191	Emp; paid leave, <6 mos	29	29		
211	Self-emp; employer, farm	198	1,193		
212	Self-emp; employer, non-farm	995	1,185		18,484
221	Self-emp; own-account worker, farm	1,407	2,384		10,404
222	Self-emp; own-account worker, non-farm	977	2,304		
291	Self-emp; liberal profession	173		5,011	
292	Self-emp; unspecified	-			
293	Self-emp; unspecified, < 6 mos	94	1,434		
294	Self-emp; retired from self-emp, farm	916			
295	Self-emp; retired self-emp, non-farm	251			
411	Oth Emp; unpaid work in family business, farm	47	71		
412	Oth Emp; unpaid work in family business, non-farm	24	/1	130	
431	Oth emp; unpaid work in family business, < 6 mos	59	59		
mi	missing	315	315	315	315

COMMENT: For those with at least 6 months of military service, the main job is defined as military service. For those with at least 6 months of employment (excluding military service), the main job is defined as the one with the highest number of work hours or the highest income. For those with less than 6 months, the main job is any employment during the year. If there is more than one employment activity, the main job is determined in the following order of priority (1) military service; (2) dependent employment (incl. full-time, part-time and paid leave); (3) self-employment; and (4) work in unpaid family business.

9,042

18,799

27,841



Univ= performed any work during 2000

-1	Not in Universe	12,936	12,936	12,936
100		53		
110	military conscripts	222		
1100		39		
1200		1,154		
1300		31		
2100		585		
2200		270		
2300		680		
2400		649		
3100		513		
3200		571		
3300		7		
3400		1,051		
4100		843	14,904	
4200		238	14,304	14,905
5100		1,338		
5200		520		
6100		1,968		
7100		532		
7200		871		
7300		103		
7400		230		
8100		194		
8200		309		
8300		807		
9100		720		
9200		103		
9300		303		
mi	missing	1	1	
				27,841

COMMENT: The main job is defined by the data provider as the job with the most work hours or the highest income for those with at least 1 month of employment (excluding military service). Military service is defined as the main job (and is assigned a value of 110) to those individuals who: (1) are in military service 6 months or more; or (2) have any military service if months in service exceeds months in other employment.

FI00: POCC								
					no			
					at least 1 month in er	nployment activities		
					vai	m		
					months in mi			
				>=6		0-5		
						mos military service		
						OR avus OR paos OR	f '	no employment
					n	-	yes	activities in 2000
				main job is		not mainly employed		1
		military service	varm >= (pako AND yrit AND avus AND paos AND pasa)			İ		
					·		mainly employed	
					yes	no		
					main job is military	main job is not		
						military		
isco88	ssion	1-93	valid ISCO code		440	isco88*100		
880 1-93 valid ISCO code 800 59 0 0 no profession		110		mi		-1		
F100: F	oco	:			(varm+pa	ko+yrit+avus+paos+p	asa)>0	
				yes				no

FI00:	POC	С			(varm+pa	ako+yrit+avus+paos+pa	asa)>0		
					ye	es		no	
					at least 1 month in er	mployment activities			
					vai				
					months in military service				
				>=6					
						mos military service			
					(pako OR yrit	OR avus OR paos OR	pasa)>=6	no employment	
					n		yes	activities in 2000	
				main job is	not mainly	employed			
				military service	varm >= (pako AND	yrit AND avus AND			
				mintary service	paos AN	ID pasa)	mainly employed		
					yes	no	manny employed		
					main job is military	main job is not military			
isco88	ssion	1-93	valid ISCO code	93	7	1,991	12,691	2	
isce	profession	0	no profession	112	10	1	0	12,934	

Univ= performed any work during 2000

-1 Not in Universe	12,936	12,936	12,936
1000	2,117		
2000	23		
3000	34		
4000	2,693		
5000	136		
6000	1,021		
7000	1,492		
8000	399		
9000	1,050	14,904	14,905
10000	279		14,905
11000	1,341		
12000	785		
13000	859		
14000	1,909		
15000	739		
16000	26		
17000	1		
mi missing	1	1	
			27,841

COMMENT: The main job is defined by the data provider as the job with the most work hours or the highest income for those with at least 1 month of employment (excluding military service). Military service is defined as the main job (and is assigned a value of 12750) to those individuals who: (1) are in military service 6 months or more; or (2) have any military service if months in service exceeds months in other employment.

FI00: PIND		(varm+pa	ako+yrit+avus+paos		
		-	yes		no
		at least 1 month in employment activities			
		•	arm		
	_	months in n	nilitary service		
	>=6		0-5 6 mos military servid		
		(pako OR yrit OR avus O no		yes	no employment
		not mainly employed		yes	activities in 2000
	main job is	varm >= (nako AND vrit AND avus		1	
	military service	AND paos	•	mainly amendanced	
		yes	no	mainly employed	
		main job is military	main job is not		
		main job is mintary	military		
11-29			1000 +	paatola	
50			2000 + paatola		
100-140			3000 + paatola		
150-370			4000 + paatola		
400-410			5000 + <i>paatola</i>		
용 <u>451-459</u>			6000 + paatola		
S 500-520 \$			7000 + paatola		
$\frac{\Sigma}{6} = \frac{\frac{550 \cdot 520}{550 \cdot 559}}{550 \cdot 559} = \frac{6}{5}$			8000 + paatola		
y (3-digit ISIC co 200-250 200-260 200-240 200-249 200-249				paatola paatola	
(3-digit !!	12750				-1
3 (3 of the second state o				paatola	
700-749 ×				paatola	
mdustry (3-digit ISIC code) 10				paatola	
				paatola	
851-859			14000 +	paatola	

900-930	15000 + paatola	
950	16000 + paatola	
970	17000 + paatola	
0 na	mi mi	

				(varm+pako+yrit+avus+paos+pasa)>0				-
FI00: P	טאוי				•	i		
					yes at least 1 month in employment activities			no
							es	-
					= :	arm 		
					months in n	nilitary service		
				>=6		0-5		
						6 mos military servi		
						t OR avus OR paos	1 -	no employment
					n		yes	activities in 2000
				main job is	not mainly			
				military service		ND <i>yrit</i> AND avus		
					AND paos	AND pasa)	mainly employed	
					yes	no		
					main job is military	main job is not		
					main job is mintary	military		
		11-29		12	0	316	1801	0
		50		0	0	5	18	0
		100-140		1	1	8	26	0
	_	150-370		26	1	323	2370	0
	code)	400-410		0	0	19	117	0
	ဝ	451-459	&	12	2	126	895	0
	<u>ပ</u>	500-520	90	12	0	212	1280	0
a_	<u>s</u>	550-559	Ö	1	0	103	296	0
paatola	gi	600-640	<valid code="" isic=""></valid>	7	2	95	955	0
aa	<u> </u>	650-670	Į.	0	0	22	257	0
<u> </u>	9	700-749	/al	18	0	175	1166	1
	ξţ	750-759	V	0	0	44	519	1
	industry (3-digit ISIC	800		2	0	123	736	0
	ij	851-859		1	0	264	1645	0
		900-930		1	1	141	598	0
		950		0	0	15	11	0
		970		0	0	0	1	0
		0	na	112	10	1	0	12934

FI00: PTYPEWK

CONTENTS: Institutional sector of main employment activity

Univ= performed any work during 2000

-1	Not in Universe	12,936	12,936	12,936	12,936
101	Priv; private companies / businesses	7,737			
102	Priv; finance & insurance companies	285			
103	Priv; households	2,788	10,840	10,840	
104	Priv; housing cooperatives	13			
105	Priv; foreign companies	17			
211	Pub; government & social security funds	747	747		14,905
212	Pub; municipalities	2,692	3,042		
221	Pub; NGOs	350	3,042	4,064	
281	Pub; regular armed forces	53	275		
282	Pub; military service	222	275		
mi	missing	1	1	1	
					27,841

COMMENT: The main employment activity is defined by the data provider as the job with the most work hours or the highest income for those with at least 1 month of employment (excluding military service). Military service is defined as the main employment activity (and is assigned a value of 282) to those individuals who: (1) are in military service 6 months or more; or (2) have any military service if months in service exceeds months in other employment.

FI00: PTYPEWK		• •	ako+yrit+avus+paos ves	+pasa)>0	no
			employment activitie	s	
		Vá	arm		
		months in m	nilitary service		
	>=6		0-5 6 mos military servic	20	
			t OR avus OR paos		-
		n		yes	no employment
		not mainly	employed		activities in 2000
	main job is	varm >= (pako AND	yrit AND avus AND		
	military service	paos AN		mainly employed	
		yes	no	manny employed	
		main job is military	main job is not		
		mani job is mintary	military		
1 private company / business				01	
2 finance & insurance companies			10	02	
ੱੜੇ 3 municipalities			2	12	
2 finance & insurance companies 3 municipalities 4 NGOs 5 households 6 foreign companies government & 8 00 05 05 05 05 05 05 05 05 05 05 05 05			22	21	
5 households			10	03	
6 foreign companies			10	05	
6 foreign companies		282			-1
government & 8 social security funds 50 s s s s s s s s s s s s s s s s s s			28	81	
G government & S SO I Armed Forces 8 social security S S S S S S S S S S S S S S S S S S S					
funds sy o <>1 other			2 ⁻	11	
#					
9 housing cooperatives			10	04	
0 na			n	ni	
					1
FI00: PTYPEWK			ako+yrit+avus+paos ⁄es	+pasa)>0	l no
		at least 1 month in 6	employment activitie	s	no
			arm		
		months in m	nilitary service		
	>=6		0-5		
		<	6 mos military servic	е	-
		(pako OR yri	t OR avus OR paos	OR <i>pasa</i>)>=6	no employment
		n	0	yes	activities in 2000
	main job is	not mainly	employed	,	uotivitioo iii 2000
	military service	varm >= (pako AND	yrit AND avus AND		
		paos AN	ID pasa)	mainly employed	
		yes	no		
		main job is military	main job is not		
1 private company / business	77	6	military	6669	1
1 private company / business 2 finance & insurance companies	77 0	0	1069 23	6668 262	1 0
g 3 municipalities 4 NGOs	8	1	409	2283	1
4 NGOs	1	0	80	270	0
5 households	7	0	315	2473	0
\$ 0 ≥ 6 foreign companies	0	0	5	12	0
titutional sectors Begin and sectors Column and sectors Begin and sectors Column and sectors	0	0	1	52	0
ົ_ 8 social security ວິດ 🥳 ———————————————————————————————————					
funds of social security of	0	0	85	662	0
s					
funds 50 day 50	0 0 112	0 0 10	85 4 1	9 0	0 0 12934

FI00: PSKILL

CONTENTS: Rank in main employment activity

Univ= was mainly employed in dependent work during 2000

-1	Not in Universe	18,609	18,609	18,609	18,609
11	Senior official, upper mgmt	636			
12	Senior official, research/planning	633			
13	Senior official, education/training	500	2,670		
18	Senior official, n.e.c.	901			
19	Senior official employee, unspecified	and the second second			
21	Supervisor	667			
22	Clerical/sales/indpdt	1,255			
23	Clerical/sales/routine	230	3,430	9,010	0.000
24	Oth lower cleric/admin	1,278			9,232
29	Lower empl/unspecified	-			
31	Worker agric/forest/fish	110			
32	Manufacturing workers	964			
33	Other production wrkr	868	2,910		
34	Distrib/serv workers	939			
39	Workers, unspecified	29			
mi	missing	222	222	222	
	-				27,841

COMMENT: The main employment activity is defined by the data provider as the job with the most work hours or the highest income for those with at least 1 month of employment (excluding military service). Military service is defined as the main employment activity (and is assigned to missing) to those individuals who: (1) are in military service 6 months or more; or (2) have any military service if months in service exceeds months in other employment.

FI00	PSI	KILL		(varm+pako+yrit+avus+paos+pasa)>0				
				no				
					at least 1 month in employment activities			
						varm		
					months in	military service		
				>=6		0-5		
						:6 mos military servic it OR <i>avu</i> s OR <i>pao</i> s		no
						•		employment
					n not mainly	•	yes	activities in
				main job is				2000
				military service	varm >= (pako AND			
						ID pasa)	mainly employed	
					yes	no		
					main job is military	main job is not		
			senior official, up			military		
		31	manager			1	1	
		-	senior official,				_	-
		32	research/planning			1	2	
			senior official,					
		33	education/training			1	3	
		34	other senior official			1	8	
		34	employee					
		39	senior official employee,				9	
	tus	41	supervisor			2		
	status	42	clerical/sales/indpdt			2	2	
_ ر	nic	43	clerical/sales/routine			2	3	-1
soss	nouc	44	other lower cleric/admin		mi	2	4	
	socio-economic	49	lower empl/unspecified			2	9	
	SO	51	wrkr agric/forest/fish			3	1	
		52	manufacturing workers			3	2	
		53	other production wrkr			33		
		54	distrib/serv workers			3	4	
		59	workers, unspecified		39		9	
		11-29	self-employed					
		60-82	not mainly employed					

FI00: PSKILL				(varm+pako+yrit+avus+paos+pasa)>0				
				yes				no
					at least 1 month in	employment activitie	es	
						varm		
					months in	military service		
				>=6		0-5		
					<	6 mos military servic	е	-
					(pako OR yr	it OR avus OR paos (OR pasa)>=6	no employment
					n	0	yes	activities in
				main job is	not mainly	employed		2000
				military service	varm >= (pako AND	yrit AND avus AND		
					paos AN	ID pasa)	mainly employed	
					yes	no	mainly employed	
					-	main job is not		
					main job is military	military		
		31	senior official, up	0	0	7	629	0
			manager	U	U	1	029	O
		32	senior official,	0	0	6	627	0
	,		research/planning		V	Ŭ	021	·
		33	senior official,	0	0	16	484	0
			education/training	·	Ü			Ŭ
		34	other senior official	0	0	18	883	0
	1		employee					
	SI	39	senior official employee,	0	0	0	0	
	tati	41	supervisor	0	0	5	662	0
	Si	42	clerical/sales/indpdt	2	0	18	1,237	1
S	nic.	43	clerical/sales/routine	0	0	3	227	0
soss	ouo	44	other lower cleric/admin	0	0	22	1,256	0
	socio-economic status	49	lower empl/unspecified	0	0	0	0	
	200	51	wrkr agric/forest/fish	3	0	2	108	0
		52	manufacturing workers	10	0	10	954	0
		53	other production wrkr	7	0	12	856	0
		54	distrib/serv workers	6	0	12	927	0
		59	workers, unspecified	0	0	1	28	0
		11-29	self-employed	3	1	12	3,807	2
	•	60-82	not mainly employed	174	16	1,848	6	12,933

FI00: PCONTRA

CONTENTS: Type of contract in main employment activity

Univ= performed any work during 2000

-1 Not in Universe10 Permanent21 Temporary/fixed-term22 Military servicemi missing

12,936	12,936	12,936	12,936
12,252	12,252		
2,373	2,595	14,847	14,905
222	2,595		14,905
58	58	58	
			27,841

COMMENT: The main employment activity is defined by the data provider as the job with the most work hours or the highest income for those with at least 1 month of employment (excluding military service). Military service is defined as the main employment activity (and is assigned to missing) to those individuals who: (1) are in military service 6 months or more; or (2) have any military service if months in service exceeds months in other employment.

FI00:	PCON	TRA	1	(varm+pako+yrit+avus+paos+pasa)>0				
				yes				no
				at least 1 month in employment activities varm			<u> </u>	
					months in military service			
				>=6	_	0-5 6 mos military servid	20	
						t OR avus OR paos		
					n	0	yes	no employment activities in 2000
				main job is military	not mainly			activities ili 2000
				service	varm >= (pako Al AND paos	ND yrit AND avus		
					yes	no	mainly employed	
					main job is military	main job is not		
					main job is mintary	military		
		1	permanent			1	0	
	tract	2	temporary/fixed- term			2	21	
tluon	type of contract	8	refusal	2	22			-1
	type	9	don't know			n	ni	
		0	na					
FIOO:	PCON	TPA			(varm±n	ako+yrit+avus+paos	+naca <i>)></i> 0	
1 100.	CON	1117	•			es	тризи ј20	no
					at least 1 month in e		S	
						<i>rm</i> ilitary service		
				>=6		0-5		
						6 mos military servi		
					(<i>pako</i> OR <i>yri</i> i n	t OR avus OR paos	1	no employment
					not mainly		yes	activities in 2000
				main job is military service	varm >= (pako Al	ND yrit AND avus		
				Service	AND paos	AND pasa)	mainly employed	
					yes	no main job is not		
					main job is military	military		
		1	permanent	27	0	676	11,576	14
	tract	2	temporary/fixed- term	65	7	1,304	1,069	25
u	con	8	refusal	0	0	0	1	0
tluon	ð							
tluo	type of contract	9	don't know	0	0	1	8	0

FI00: PTENURE

CONTENTS: Number of years in current job

Univ= currently employed

-1	Not in Universe	13,068	13,068	13,068
0	<less 1="" than="" year=""></less>	2,074		_
1-49	<# of years>	12,570	14,671	14,773
50	50+ years	27		14,773
mi	missing	102	102	
				27,841

WARNING: PTENURE provides information on the number of years in the *current* job at the time of the interview (2001). All other labor market variables in Fl00 refer to the main job in 2000.

FI00: PT	ENURE		CODE
	0	less than 1 year	
 	1-49	1 to 49 years	tvuosi
tvuosi	50	50+ years	
tvu	1-49 	refusal	mi
	99	don't know	
	999	na	-1
			_